# SEBRIGHT GARDENS 2024



**MAGIC ISLAND** 



HARRY VAN DE LAAR



**Ep. TAMANOGENPEI** 



**TANGERINE TANGO** 



**MINI SKIRT** Hosta of the Year 2024




**BLUEBERRY MUFFIN CATALOG \$3.00** 



**FIRST FROST** 



**COLOR FESTIVAL** 





KABITAN



HUMPBACK WHALE



**VIRGINIA REEL** 




BROTHERSTEFAN



**ATLANTIS** 



**BLUE ELF** 



**AUTUMN FROST** 



**BEYOND GLORY** 



**EMPRESS WU** 



EYE DECLARE



DREAM QUEEN



**CURLY FRIES** 

## Welcome to Sebright Gardens!

We hope you enjoy our 2024 catalog. The background color pages with color is Pantone's color of the Year 2024; Peach Fuzz. The Hosta of the Year is 'Mini Skirt'. Mini Skirt is a fantastic dwarf hosta as it consistently looks & grows great throughout the season & not adversely affected by a variety of conditions. This year, we have added 85 different hosta varieties that were not available in the 2023 catalog. There are 500 varieties of hostas listed here in the catalog. There over one thousand hosta varieties listed on our website.

We have great garden ferns & offer over 150 varieties. Plus we offer over 100 epimedium varieties. Including our intoduction; Yellow Emperor. Yellow Emperor has great traits such as beautiful foliage, large flowers & is an excellent grower. We also offer Beesia deltophylla for sale & will ship. Beesia deltophylla is a tough as nails plant that is a shade loving perrenial, evergreen here in Western Oregon & looks great 12 months of the year. The price is \$16.00

Check out our website; www.SebrightGardens.com. All the Epimediums, Ferns & Hostas we offer are on our website. There are detailed descriptions of each plant & the majority of which have photos included with each listing. There is additional information on the hostas such as unique characteristics, flower color & sun/shade tolerance. Click on the thumbnail photo to see a larger version.

We post anything fun, new or exciting on our Facebook & Instagram pages throughout the year. Sebright is hosting 2024 events this season such as The Beginning of Summer Sale on June 15th, the Jewel Box Plant Sale on August 17th & The Salem Hardy Plant Society Fall sale on September 7th. More details on each of the sale events can be found on our website under "Events".

To compliment our large Hosta, Fern & Epimedium collections, we also offer visitors to Sebright Gardens, a variety of other proven woodland shade tolerant plants as well as many other varied and unique perennials, hardy fushias, small trees & shrubs. Each year we add more for shoppers to choose from. Most of these are plants you will find in our expanding four acre display gardens. If you see a plant here in our display gardens that you are interested in & it is not in our sales area, ask us & if we don't have it, we can probably list other nurseries you where to find it.

If you enjoy the amazing blooms of Bearded Irises, please come & see the iris fields in bloom from late April to early June with the latter half of May peak bloom time. For more information on ordering bearded iris visit: www.Mid-AmericaGarden.com.

We have a zero risk & tolerance policy for the Hosta Virus X. Rest assured that Sebright Gardens has always been very proactive on keeping our plants virus free & obtaining new varieties from only virus tested suppliers. We are completely Hosta Virus X free here at the nursery. Hosta Virus X is often easily identified. The leaves of an infected plant usually show a characteristic bleeding or blotching pattern. On first inspection it appears as a leaf pattern that many find quite attractive. The virus however is detrimental to the plant & can be spread to others. The good news is that it is not easily transmitted. The most common way Hosta Virus X is spread is when one unknowingly divides an infected plant with a knife or spade & not sterilizing your tools before cutting into (dividing) an uninfected plant. If you see any suspected symptoms; It is important to beware & destroy (do not compost) any infected plant.

As Sebright Gardens celebrates 20 years in business this year, we want to thank you for your continued patronage & look forward to connecting with you during the 2024 gardening season.

Kirk, Thomas & the Sebright Team

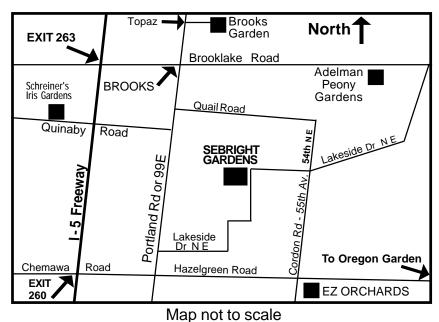


#### P. O. BOX 9058 • BROOKS OR 97305-0058

7185 Lakeside Drive NE, Salem OR 97305 Phone: (503) 463-9615 FAX (503) 463-9615 e-mail: Info@SebrightGardens.com

## TABLE OF CONTENTS

Introduction	3
Visiting the Garden	.4
Order form	5-6
Ordering Instructions	.7
Beesia & Epimediums	.8-11
Ferns	.12-16
Fern lists	.16
Hostas	17-25
Sun tolerant hostas	26
Fragrant bloom hostas	26
Photos	.1,2,27,28



#### VISITING THE GARDENS 7185 Lakeside Drive NE, Salem, OR 97305

#### Coming from the north - Portland

Take I-5 south to Exit 263; Brooks Exit. Proceed to top of off ramp & turn left onto Brooklake Rd. Go 7/10 mile to stop light in Brooks. Turn right at stop light onto Portland Rd or 99E (they are the same thing). Go 7/10 mile to Quail (look for Sebright Gardens sign on LHS). Turn left onto Quail. Go 1.1/10 mile to stop sign (look for Sebright Gardens sign on LHS). Turn right onto Lakeside Dr. Go 4/10 mile and look for Sebright Gardens sign. Go staight in onto gravel drive then shortly onto paved drive and roceed past first house. Parking areas are near the 2 story lavender house & garage as well as by turning left in front of the retail shopping area (around the Green shed) just past the bamboo grove.

#### Coming from the south -Eugene/Corvalis

Take I-5 north to Exit 260; Chemawa Rd / Keizer exit. At top of ramp, turn right onto Chemawa and go 8/10ths mile to stop light. Turn left onto 99E or Portland Rd (same road-two names). Go 3/10ths mile to Lakeside Drive. Turn right onto Lakeside Dr and go 1.5 miles. You will encounter 3 sharp turns on Lakeside Drive, then at the 4th sharp angle turn, instead of turning right, turn left onto gravel drive on the right side of the Sebright Gardens sign. Proceed past first house to end of drive to parking areas, first one near the two story lavender house & garage pls additional parking by turning left in front of the retail shopping area (around the Green shed) just past the bamboo grove.

## 2024 OFFICIAL GARDEN HOURS

March 30th to October 26th: Open Daily 10:00 am to 5:00 pm

Closed October 27th - open by appointment until Spring 2024

Open all seasonal holidays. Special events posted on our website & Facebook

Above are the times that the garden will be open for you to come by, look around & perhaps find that special plant you have been looking for. Check out our website or Facebook page occasionally for any special events. If you plan to fully explore the display gardens, there is a lot of ground to cover, so wear comfortable shoes. Please make arrangements in advance for group or club visits. E-mail is a great way to reach us as we check regularly but feel free to call as well. Besides beesia, epimediums, ferns & hostas, we offer for sale to visitors a plethera of other companion plants as well as a wide array of unusual & different plants for gardening enjoyment. This year, we will have more variety of plants offered Sebright Gardens than ever before.

## SEBRIGHT GARDENS

P O Box 9058 BROOKS OR 97305-0058 Phone: (503) 463-9615 FAX: (503) 463-9615 E-Mail: Info@SebrightGardens.com or: SebrightGardens@aol.com

		-
NAME:	DATE:	·
ADDRES	S:	
CITY/ST/	ATE: ZIP:	
	E-Mail:	
	substitute a variety of equal or greater value?    YES      our preference (list on other side if yes)	NO
QTY.	NAME OF PLANT & TYPE	AMOUNT
See Page	7 for PRIVACY POLICY: We do not S	UBTOTAL :
Shipping inst	share your information with anyone.	
Chec	CEnclosed Visa MasterCard Discover Money Order En	_
	ard Number:	VISA®
Expiratio		ature area)
Exact na	me on Card:	MasterCard
Billing ad	Idress if different:	DISCOVER
	ed Shipping Date:	( ) ( ) ( ) ( ) ( ) ( ) ( ) ( ) ( ) ( )
	Orders should be received by September 30, 2024	

by Septem 30,

## CONTINUATION OF ORDER (OR LIST OF SUBSTITUTES)

QTY.	NAME OF PLANT VARIETY	AMOUNT
	TOTAL THIS SIDE:	

#### HOW TO ORDER

#### PLEASE READ BEFORE ORDERING

This catalog cancels all previous catalog listings and prices. Do not order from previous catalogs. Full payment with order by check, money order or credit card. Normally, credit cards are charged the week prior to shipment of your order.

**SUBSTITUTIONS & REFUNDS**- Supplies of plants are limited to available stock. We will not substitute without your permission. A list of acceptable substitutes is suggested, particularly if ordering later in the season. Some of the newer varieties are in shorter supply & some varieties sell out fast, so please order early. You will be notified promptly of out of stock varieties unless you have provided a list of substitutes.

#### NORMAL SHIPPING DATES

#### Beesia, Epimediums, Ferns & Hostas: mid May to September 30, 2024

We **begin** shipping all plants in Mid May in the order received. Dates above are the approximate times when the epimediums, ferns & hostas have begun to "harden off" & can better handle shipment & replant. You can either choose ASAP, in which case we will ship when appropriate for your order (some of the ferns can be shipped at any time). We ship orders throughout the week with the bulk of orders shipped on Mondays and Tuesdays. If you live in an area with hot & humid summers, we suggest ordering for shipment in spring or fall. We can't guarantee their performance if shipped during summer. Also, Athyrium fern fronds can be quite brittle so some frond breakage can occur in shipment. The new fronds will take their place in short order.

**SHIPPING** - Plant are shipped without soil but with roots protected from moisture loss. Shipping will by USPS Priority Mail unless you request shipping by other means & additional charges are paid. We had great results past years shipping with USPS & plants shipped arrived healthy within the week in the USA. USPS parcels are delivered on Saturdays and continue to travel over weekends. We use USPS Express or Priority Mail for our foreign shipments. Please see Foreign shipping insructions for rates.

**GUARANTEE -** All plants are freshly packaged, labeled true to name, & healthy when shipped. If there are any problems, please notify us within 5 days of receipt of shipment & we will replace any plant that you are not happy with. We can't be responsible for your climate or growing conditions. All our plants and growing areas are regularly inspected by Oregon USDA inspectors.

#### SHIPPING RATES:

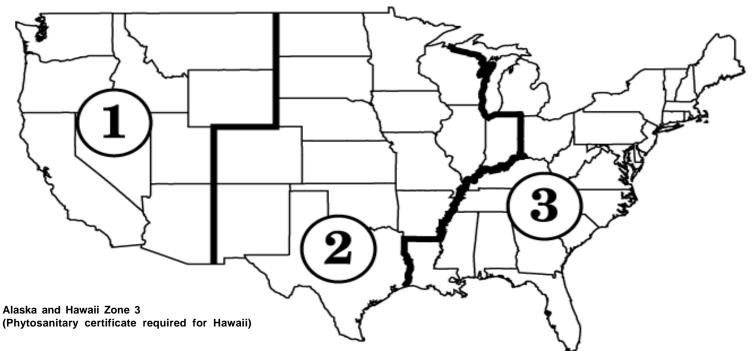
All orders must include \$15.00 packing charge plus per plant shipping charge.

		PACKING		
ZONE		CHARGE		
Zone 1	USPSPRIORITY	\$15.00 plus	+	\$.75 per plant
Zone 2	USPSPRIORITY	\$15.00 plus	+	\$2.50 per plant
Zone 3	USPSPRIORITY	\$15.00 plus	+	\$3.75 per plant

**Example:** 10 plants in Zone 2 would be \$15.00 Packing + \$25.00 Shipping Charge = Total \$40.00 Packing charge covers the cost of the box, packing materials & related costs to ship the plants.

For foreign orders: See or request additional information (also available on our web site).

#### **ZONE CHART**



\$16.00 BEESIA DELTOPHYLLA- Outstanding shade loving perennial w/ beautiful rosettes of glossy heart shaped, purple tinged, dark green foliage w/ softly toothed & delicately scalloped margins. Spires of white flowers above foliage in mid spring & summer. Plant in afternoon to full shade, in well drained soil. Up to 12" tall. Zones 6 to 9. Evergreen.

## EPIMEDIUMS

Epimediums are one of most easiest to grow perennials for the shade garden once established, requiring little care & can be tolerant of drier shade. Arising in early spring, most epimediums will be in full flower before many hostas have unfurled their leaves. The flowers are best described as resembling miniature Aquilegias (Columbine) or orchids & come in a wide range of colors such as white, orange, pink, yellow, purple, rosy red & many rich bicolors & blends. Both deciduous & evergreen varieties occur. Many varieties of epimediums are also noted for their fantastic foliage patterns. Some have purple leaves & others are mottled green with red & yellow with red edges or just all green. But no matter what the pattern all make attractive foliage plants & are a very good companion for hostas & ferns. If you are interested in a more detailed description of the following list as well as photos, please visit our website: www.SebrightGardens.com. We ship mature division (crown) plants. Plants are shipped without soil. Epimediums we ship will re-establish quickly into your garden. Water more frequently the first year in planting them. Best planted where they will receive at least dappled light or a little sun part of the day. Basic epimedium care tips & instructions are simlar to hostas. Best grown in partial sun to partial shade. Epimediums are hardy & thrive in Zones 5 to 9. Several varieties are hardy to Zone 4.

#### See page 7 for shipping rates & instructions.

This camera symbol before an epimedium name signifies a photo in the catalog; see page 1, 2, 27 or 28 for photos.

- **\$20.00 AFTER MIDNIGHT** *E. x youngianum* First flush of elongated heart shaped leaves chocolate brown that morph to green w/ brownish red margins later aging to all green. Topped w/ a profusion of starry white flowers. 8" to 12" tall. Zones 4-9. Deciduous.
- 24.00 AKANE E. 'omeiense'- Large sagittate, glossy dark green leaves lightly spotted coppery red in spring & then maroon in fall. Spectacular dark cherry red inner sepals w/long bright orange & yellow spurs; Rebloomer. Height: 14" 18" Zones 5-9. Evergreen.
- **10.00** AKEBONO *E. x youngianum* First flush of heart shaped leaves emerge sunset red topped w/light rose pink flowers on 7" stems. The second flush of leaves are milky green, 9" to 15" tall. Zones 4-9. Deciduous.
- **18.00** ALBUM *E. grandiflorum* Epimedium grandiflorum~ Small, crisp apple green leaflets topped by large, pure white flowers in spring. 1st flush: 6". 2nd flush: 18"-20" Zones 5-9. Deciduous.
- 20.00 AMBER QUEEN E. 'Caramel' x E. Flavum- Mottled red & bronze spiny leaves that age to green. Blooms in spring w/ a very high number of large yellow flowers aging to orange above the foliage. Stunning display! 24" tall. Zones 5-9 Semi-Evergreen.
- **20.00 BE MY VALENTINE** *E. youngianum* Very cute clump of small leaflets covered in spring w/ deep rose-pink inner sepals & white petals flushed rose w/ short, white spurs. 1st flush: 5"-6". 2nd flush: 10". Zones 5-9. Deciduous.
- **18.00 BENEDICT'S VIOLET** *E. grandiflorum* Spring foliage has a rosy tint topped by floriforous sprays of reddish grape flowers w/ dark purple spurs. Good grower. Plant in partial sun to full shade. Height 9". Zones 4-9. Deciduous.
- 12.00 BENI-KUJAKU *E. youngianum* Showy clump of small leaflets topped w/ stunning, medium size double flowers are pale pink suffused w/ dark rose pink & short, white spurs. First flush: 5"-6". second flush: 10". Deciduous.
- **25.00** BICOLOR GIANT *E. grandiflorum* Large heart shaped leaves blushed w/ red in spring. Flowers have hot pink spurs & raspberry sepals. Height: 14". Zones 4-9. Deciduous.
- **18.00** BLACK SEA- *E. pinnatum ssp colchicum* Leaftlets turn dark black purple in autumn until new flush of bronzy green leaves in spring. Flowers are attractive reddish orange w/ yellow inner sepals. Height: 10"-12" Zones 5-9. Evergreen.
- **39.00 BONFIRE** *E. shuichengense* Brilliant deep red new growth mottled w/irregular green mottling. Floriforous, vibrant yellow flowers w/ short spurs backed by small red inner sepals. 12" tall. Zones 5-9. Evergreen.
- **16.00 BRONZE MAIDEN** *E. grandiflorum var. Violaceum* First flush of 8" tall leaflets are glossy mahogany-red like molten chocolate topped by medium size lavender flowers in spring. 2nd flush: 12" tall. Zones 4-9. Deciduous.
- 25.00 CANDY HEARTS *E. sempervirens* Outstanding spring foliage emerges an opalescent rosy-pink toneslowly aging to solid green w/ rose-red edges then solid green. Large silvery lavender pink flowers have wide inner sepals. 9" tall. Zones 5-9. Semi-Evergreen.
- **10.00** E. x cantabrigiense RED FORM E. cantabrigiense red form-Lightly serrated, ovate leaves blushed w/red then maturing to green topped by clusters of reddish inner sepals w/ outer orange rims. Height: 10"- 12". Zones 4-9. Evergreen.
- **18.00** CHERRY TART- *E. versicolor*-Leaflets are handsomely flushed reddish purple in spring w/ purple leaves in Autumn. Erect stems very floriferous w/ rose pink inner sepals, back flaming cherry red spurs & bright lemon rimmed cups. 12" to 15" tall. Evergreen.
- **16.00 COLCHICUM** *E. pinnnatum ssp colchicum*-Large, rounded, shiny deep green leaves. Origin: Georgia Republic. Flowers are showy bright yellow inner sepals w/ small petals forming yellow cups. Drought tolerant. Height: 10". Zones 5-9. Evergreen.
- 22.00 CONFETTI-E. grandiflorum var. higoense-Spectacular spring foliage w/stems of up to 50 leaflets speckled, flecked & splotched w/ dark purple. Floriforous white flowers cover the clump. Height: 7". Zones 4-9. Deciduous.
- **12.00 COPPER CHARM** *E. youngianum* First leaflets emerge 5" tall & are copper colored topped by dainy, floriforous, white spurless flowers; reblooms later in season. Height 8". Zones 5-9. Semi-Evergreen.
- **18.00 CRANBERRY SPARKLE** *E. grandiflorum*-Small spring foliage is flushed bronze. Large, rich cranberry flowers on 6" stems. One of the last grandiflorums to emerge & bloom in spring. Height 10". Zones 5-9. Deciduous.

- **16.00** CREAMSICLE- *E. sempervirens* Spectacular swirling collage of white, salmon pink & light green w/ the white lasting well into the season. White flowers w/ long spurs in spring. Height 8" tall. Zones 5-9. Semi-Evergreen.
- **14.00 DOMINO** Elegantly elongated dark leaflets, each shaped like a quick stroke of a brush & sponge painted in various shades of maroon as they expand through Spring. Topped by panicles of beautiful creamy white & grape colored flowers. 18" tall. Evergreen.
- **13.00** ENCHANTRESS E. dolichostemon x E. leptorrhizum- Arrow shaped leaflets emerge maroon mottled & speckled aging to bright green. Purple-pink flowers on long panicles in spring. Attractive fall & winter colors. Height: 12" to 18" Zones 5-9. Evergreen.
- **16.00 EPSTEINII** Thick mass of dark, glossy green leaves topped in spring w/very floriforous, largest for species of pure white sepals w/ reddish purple spurs & cups. Height: 6" to 10". Stoloniferous Zones 5b-9. Evergreen.
- **12.00 FAIRY DUST** *E. x youngianum* First flush of heart shaped leaves emerge a silky texture, tinted w/ a shade of mocha 7" tall. Small lavender pink flowers w/ white spurs. 2nd Flush: 10". Zones 4-9. Semi-Evergreen.
- **15.00** FARGESII-Showy, large arrow shaped, dark green leaflets. Flowers have long, white inner sepals that wrap around smaller, pale lavender spurs reflexing back like a dodecatheon.12" to 18" tall. Zones 4-9. Evergreen.
- **12.00** FLAMINGO DANCER New foliage emerges w/ showy patterns of multi-hued mottling w/ slightly silver veins. Stunning bright pink flowers w/ long spurs blooming on arching reddish stems. Zones 5-9. Semi-Evergreen.
- 12.00 FRECKLES E. x youngianum- First flush of 7" tall, heart shaped leaves emerge w/ purple speckles aging to green later in the seaon. Large white flowers flushed & veined lavender w/ white spurs. 2nd flush: 18" tall. Zones 4-9. Deciduous.
- **14.00 FROHNLEITEN** *E. perralchicum* Elongated heart shaped leaflets are mottled red in spring topped by large butter yellow flowers. Height: 10" to 15". Zones 5-9. Evergreen.
- **14.00** *E. grandiflorum forma flavescens* #4- Much different form than others; 27 small leaflets per leaf are lightly bronze tinted in spring w/ long peduncles of large, soft yellow flowers on thin, wiry red stems. 20" tall. Zones 4-9. Deciduous.
- **12.00** *E. grandiflorum var. violaceum* First flush of 8"-10" tall leaflets are exquisite deep chocolate topped by large lavender flowers in early spring. 2nd flush: 12" tall. Zones 4-9. Deciduous.
- 12.00 HAGOROMO E. x youngianum- First flush of 8" tall leaves emerge w/ a purple flush aging to olive green later in the season. White flowers backed by narrow lavender sepals edged w/ white lines. 2nd flush: 12" tall. Zones 4-9. Deciduous.
- **13.00** HANAGARUMA *E. x youngianum* Small leaflets emerge in a 6" tall mass topped w/ floriforous, lavender pink flowers on 9" stems. Second flush is 10" tall. Zones 4 to 9. Deciduous.
- **18.00** HOT LIPS -New foliage emerges reddish pink aging to green then red in fall. Hot pink flowers w/ hotter pink long spurs begins blooming prior to new foliage emerging. Zones 5-9. Semi-Evergreen.
- **16.00 HUBEITREASURE** *E. leptorrhizum* Low growing, spreading mound of large, elongated, arrow shaped leaves. Large rich pink sepals with long white spurs in spring. Height: 6"-8". Zones 5-9. Evergreen.
- **12.00 KOJI**-*E. sempervirens* New leaflets have a bronze tint & are topped by large lavender flowers w/ blushed white spurs in spring. About 10" tall, Zones 5-9. Semi-Evergreen.
- **20.00** LAVENDER LADY-*E. grandiflorum*-Mass of wide spreading, low growing leaves that are edged with deep red in spring topped by 8" tall, full panicles of large lavender flowers with white spur tips. Height 6" to 8" tall, Zones 4-9. Semi-Evergreen.
- **17.00** LITTLE SHIELD- *E. youngianum* Distinctive shield shaped leaves covered in spring w/a soft overlay of milky white purple brown. Numerous white flowers top the foliage in spring. Height: 8". Zones 4-9. Semi-Evergreen.
- **17.00** LONG LEAF FORM- *E. stellatum* Leaflets emerge bluish-grey aging to a rich green w/ long, narrow prominently spiny leaves topped by a flurry of small star like white flowers w/ yellow centers held high above the leaves. 12" to 18" tall. Evergreen.
- **13.00 MELODY** *E. x setosum x E. sempervirens-violet* Medium-sized, spiny, lime green leaves are speckled w/ dark purple in spring. abundant sprays of small light lavender flowers w/ tiny, curving spurs appear above foliage. Height: 7". Semi- Evergreen.
- 9.00 MERLIN E. youngianum- 1st flush of leaves emerge an unusual two tone purplish-red topped w/very floriferous, dusky violet & white spurless flowers. Height: 8"-12". Zones 5-9. Deciduous.
- **13.00** MILK CHOCOLATE *E. x youngianum* First flush of leaves emerge about 6" tall w/ chocolate-purple leaves w/ tiny green flecks. Floriforous, white spurred flowers. Plant in partial sun to full shade. Height 12". Zones 5-9. Semi-Evergreen.
- **15.00 MILKY WAY** *E. x youngianum* First flush of heart shaped leaves emerge w/ a striking silver overlay aging to green later in the seaon. Medium size white flowers w/ long spurs. 2nd flush: 12" tall. Zones 4-9. Semi-Evergreen.
- **18.00** NANUM- *E. dyphyllum* First flush of Leaflets are only 2"-4" tall covered with white bell shaped flowers in spring. Perfect for rock gardens, troughs or front borders. Height: 8" Zones 5-9. Semi-Evergreen.
- **16.00** OGISUI- Oval shaped, glacous leaves have red mottling in spring. Large white flowers w/ pale pink inner sepals. Height: 6". Semi-stoloniferous. Zones 5-9. Evergreen.
- 8.00 OKUDA'S WHITE E. sempervirens- A special selection from Honshu, Japan. Large white flowers w/ long spurs in Spring. A nice spreading epimedium. Height: 6"-8". Zones 5b-9. Semi-Evergreen.
- **18.00 ORANGE QUEEN-***E. warelyense* Delicately divided, heart shaped leaves blushed w/ red then maturing to green topped by clusters of light reddish orange flowers above the foliage. 12"- 15" tall . Zones 5-9. Evergreen.
- **10.00 ORION-***E.grandiflorum*-Large, heart shaped, spined foliage w/reddish margins. New leaves emerge bronze color then mature to light green. Topped in spring by dark purple & red to rose-violet flowers. 10"-18" tall. Deciduous.
- **15.00 PIERRE'S PURPLE** *E. grandiflorum* First flush of bronze leaves are 7" tall followed after bloom by 15" tall bright green foliage. Stunning & large, rich wine-purple flowers with prominent spurs tipped in white. Zones 4-9. Deciduous.
- 24.00 PINK CHAMPAGNE-E. leptorrhizum x E. pubescens- Mottled leaves in spring topped w/ heavily floriferous panicles of pink & raspberry flowers w/ pink sepals capping the tops of each widely arched, yellow spurs. A stunning show! Height: 12". Evergreen.

- **10.00 PINK ELF-***E. leptorrhizum x E. pubescens* 1st flush of leaves emerge 5" tall dappled with green & auburn colors topped by very floriferous small, airy pink flowers w/ each flower highlighted w/ a dark bronze cup. 2nd flush of leaves 12" tall. Evergreen.
- **12.00 PINK STAR-** *E. youngianum*-1st flush of leaves emerge 3' tall topped w/ an explosion of Silvery pink flowers on 7" stems. 2nd flush of leaves are about 10" tall. Zones 5-9. Deciduous.
- **14.00 PLATYPETALUM** Dense mound of small, round evergreen leaflets topped by dainty yellow flowers backed by tiny, white or reddish inner sepals. 12" to 15" tall. Very drought tolerant once established. Zones 5-9. Evergreen.
- 24.00 PRETTY IN PINK- E. grandiflorum First flush of foliage has attractive raspberry & green patterns topped by upright sprays of large pink spurs & raspberry red cupped flowers. Height 10" then 18" tall, Zones 4-9. Deciduous.
- **15.00 PURPLE HEART** *E. youngianum* Leaves unfurl a greenish- purple & deepen to a black purple providing a striking backdrop to the small bicolored pinkish lavender & white flowers. Leaves age to green in summer. Height: 18" Zones 5-8. Deciduous.
- **20.00 PURPLE PRINCE** *E. grandiflorum* Leaves emerge a showy rose color forming an 8" tall clump topped by the darkest purple flowers. 2nd flush of leaves are approx. 18" tall. Zones 4-9. Deciduous.
- **10.00 RED QUEEN** *E. grandiflorum* Very large (6" long x 4" wide) heart shaped leaves forming a tight clump topped by brilliant, rose-red flowers. Approx. 14" tall. Zones 4-9. Deciduous.
- **18.00 ROYAL FLUSH-***E. youngianum* New foliage is a rich chestnut aging to bright burgundy mottled leaves w/ green veins w/ deepest colors towards the edges. Medium size lavender flowers have white spur tips. 1st flush: 9". 2nd flush: 14" Zones 5-9. Semi-Evergreen.
- **10.00 RUBY TUESDAY** *E. youngianum* Leaves unfurl w/ a purple cast about 5" tall followed late season by rich, ruby-red flowers w/ a lighter pale rose to white spurs. 2nd Flush of leaves are approx. 14" tall. Zones 4-9. Deciduous.
- 20.00 SANDY CLAWS- E. wushenense-A spiny leaf form of E. Wushenense. Leaflets emerge bronze-red aging to glossy, shiny green w/very long, narrow prominently spiny leaves; Wow! Long spurred, pale yellow flowers in spring. 15" tall. Zones 5 to 9. Evergreen.
- **9.00** SASAKI- *E. sempervirens x E. x setosum* First flush of heart shaped leaves emerge 6" tall topped w/ attractive rich mid pink flowers. Nice fall color. 2nd flush: 12" tall. Zones 5-9. Deciduous.
- **10.00** SHRIMP GIRL- *E. alpinum* -Dense, thick mound of dark green, serrated foliage. Excellent for ground cover & drought tolerant. Small flowers have red sepals w/ creamy yellow spurs. Height: 6" to 8" Zones 5-9. Semi-Evergreen.
- **16.00** SIMPLE BEAUTY E. Sp. Nov.- Very large, corrugated leaves w/ prominent veins emerge slight red cast, aging to very glossy green w/ long needle like spines around the heart shaped leaves. Vigorous grower. Large, spured, sulfur yellow flowers w/ light green inner sepals in spring. Zones 5 to 9. Evergreen.
- 24.00 SONGBIRDS- *Epimedium*-Dense clump of elongated heat shaped, green floliage. Floriferous bloomer in spring w/ large yellow flowers w/ rose colored outer sepals. Very showy Height: 16"-18". Zones 5-9. Semi-evergreen.
- 22.00 SPINE TINGLER *E. Species. Nov.* Leaflets emerge brushed light chocolate aging to glossy green w/ very narrow, long prominently spiny leaves, Floriferous spikes of long spured, light yellow flowers in spring. Height: 8". Zones 5 to 9. Evergreen.
- 12.00 SPRING WEDDING- E. grandiflorum-Spring foliage emerges dark purple, then lightens & expands to display bold 1/4" wide, mahogany red edges. Very floriferous 10" tall stems covered w/ soft lavender sepals backing white petals w/ downward curving spurs. Zones 4-9. Deciduous.
- **10.00** STARLET- *E. x youngianum*-Spring leaflets are banded w/rims of maroon-red. Adorable, long spured dark lavender-pink flowers w/ white tips & white backs.. Height: 12". Deciduous.
- **10.00** STRAWBERRY BLUSH- *E. versicolor*-New foliage of pinkish maroon mottled leaves that age to glossy dark green in summer. Soft pastel flowers have pink inner sepals with rose pink streaks & lemon yellow cups deepening to rose purple towards the spurs. 1st flush: 5"-6". 2nd flush: 10" Zones 5-9. Drought tolerant. Semi-Evergreen.
- **19.00** SUNNY & SHARE- *E. x* Dense mound of rounded leaves w/ bronze chocolate flecks in spring. Topped by many erect racemes w/ lemon-yellow bells. Height 12" to 14". Zones 5-9. Evergreen.
- **15.00** SUNSHOWERS- *E. x youngianum*-Small spring leaflets are showered w/red speckles topped w/very floriferous medium sized light yellow flowers w/ short pink sepals. Reblooms atop secondary flush of flecked leaves in fall. Height: 8". Zones 5-9. Semi-evergreen.
- **20.00 SUTCHUENENSE**-Low growing, spreading mound of elongated, arrow shaped leaves mottled red in spring. Large lavender mauve long spurs w/ white sepals. Plant in partial sun to nearly full shade. Height: 4"-6". Zones 6-9. Evergreen.
- **16.00 SWALLOWTAIL**-*E. grandiflorum*-1st flush of small leaflets are numerous @ about 7" tall & edged w/ purple. 2nd flush of foliage is approx 12" tall. Flowers are blue-lavender streaked in rose w/ angular white spurs streaked in lavender. Zones 4-9. Deciduous.
- 12.00 TAMA NO GENPEI E. grandiflorum- Purple tinted foliage in spring topped by 8" large bi-colored lavender-pink & white flowers. Then reblooms again w/ 16" tall flower stems. Very floriferous. Height: Approx. 16" tall. Zones 4-9. Deciduous.
- 24.00 TARANTULA E. Sp. Nov.- Leaflets emerge bronze red cast aging to glossy green w/ the most narrow, long hair like spines zigzagging around the leaves. Vigorous grower. Profuse bloom of long spured, sulfur yellow flowers in spring. Size: 7". Evergreen.
  45.00 THE GIANT E. Sp. Nov.- Large leaved, robust plant topped by 3-4 foot stems have up to several hundred large, spider-like,
- light yellow flowers w/ amber inner sepals. Long bloom duration. Size: 12" x 30" Zones 5-9. Evergreen.
- **10.00 THUNDERBOLT** *E. pinnatum ssp colchicum* Leaves turn dark black purple in autumn leaving a contrast of thunderbolt pattern of green veins. Flowers are showy bright yellow inner sepals. Origin: Georgia Republic. Height 10". Zones 5-9. Evergreen.
- **18.00** VARIEGATED #1- E. sempervirens- Spectacular swirling collage of white, salmon pink & light green w/ the white lasting well into the season. White flowers w/ long spurs in spring. Height 8" tall. Zones 5-9. Semi-Evergreen.
- **15.00** VARIEGATUM-*E. diphyllum*-Leaflets are variously mottled; Some green w/flecks of white, others white w/flecks of green. Dainty white flowers in spring. Height: Approx. 8" tall. Zones 5-9. Deciduous.

- **18.00** VERSICOLOR- *E. x versicolor* New foliage strongly flushed red aging to glossy dark green in summer. Drought tolerant once established Large panacle of flowers open deep, rich salmon color. Height: 14". Zones 5-9. Semi-Evergreen.
- **20.00** WATERFALL *E. grandiflorum* Medium-large, tapered leaves that have purple tones in spring, stack in layers giving the appearance of flowing water. Topped in spring by deep rose-purple sepals with white spurs that flush with amethyst near the centers. About 16" tall, Zones 4-9. Deciduous.
- **10.00** WHITE CLOUD- *E. x youngianum* Spring leaflets have pale purple perimeter bands topped w/ an impressive number of flower stems w/ clouds of small white flowers. Height: Approx. 10" Zones 5-9. Deciduous.
- **35.00** WILLIAM STEARN- *Epimedium. x* Large flowers with long, cherry red spurs & mauve pink sepals Height: 15". Zones 5-9. Semi-Evergreen.
- **16.00** WUDANG STAR- *E. x stellulatum* Leaflets emerge bronze w/ raspberry specks aging to a rich green w/the raspberry specks on long, narrow, prominently spiny leaves. Long stems w/ an abundance of small white flowers. Zones 4 to 9. Evergreen.
- 17.00 YELLOW EMPEROR E. 'Huangdi'- Named for Huangdi, the legendary Yellow Emperor of China. This chance seedling of Fire Dragon starts w/ new dragon wing shaped leaves that are heavily mottled w/ chocolate purple. Topped in spring w/ floriforous & stunning, large butter yellow sepals & white bracts & spurs w/ amber tips. Height 12" to 14". Zones 4-9. Semi-Evergreen.
- **10.00 YUBAE**-*E. grandiflorum*-Young foliage is purple-bronze in spring approximately 8" high topped by beautiful large rose-red flowers w/ white spur tips. Approximately 18" tall, Zones 4-9. Deciduous.

#### We have gift certificates available for purchase

#### Peak bloom time for Epimedium species

The list below should be used as only as a rough approximation on species peak bloom time in the Pacific Northwest for selecting certain bloom times of our species & cultivars we offer:

- E. pubescens March
- E. brachyrrhizum- early April
- E. dolichostemon early April
- E. epsteinii- early April
- E. fargesii early April
- E. grandiflorum early April
- E. leptorrhizum early April
- E. hunanense- early April
- E. lishihchenii early April

- E. ogisui- early April
- E. x rubrum early-April
- E. sempervirens early April
- E. x versicolor early April
- E. acuminatum- mid- April
- E. pauciflorum mid-April
- E. pubigerum- mid April
- E. x sazaki- mid April
- E. wushanense mid April

- E. x youngianum mid April
- E. brevicornu-late April
- E. acuminatum early May
- E. stellatum- early May
- E. diphyllum mid May
- E. platypetalum- mid May
- E. shuichengense- mid May
- E. koreanum- late May
- E. davidii late May



There are literally thousands of fern species around the world. Here in Oregon's Willamette Valley we grow more than 150 hardy garden ferns in the gardens as well as the nursery. Ferns are one of the easiest plants to grow. Most of the ferns that we offer are shade tolerant, thriving in the same conditions as hostas. But, we also offer a few sun loving ferns. There are deciduous, semi-evergreen & evergreen ferns that come in a wide range of heights, shapes & textures that look fantastic in a mixed shade garden with hostas and epimediums. We have photos of the majority of ferns we offer on our website: www.SebrightGardens.com. We ship mature ferns usually grown in 3/4 gallon pots. Plants are shipped without soil. Ferns we ship have excellent root systems so that they will re-establish quickly into your garden.

#### See page 7 for shipping rates & instructions.

D - This camera symbol signifies there's a photo of this variety in the catalog; see page 1, 2, 27, 28 for photos.

#### Ferns are \$10.00 each unless otherwise noted.

ALASKA FERN -Polystichum setiferum 'Divisilobum'- Very dense fern w/ very lacy fronds reaching up to two feet w/ a nice horizontal growth pattern. Plant in partial sun to full shade w/ well drained, moist soil. Zones 6 to 8. Height: 12"-36" Evergreen. **\$12.00** AMERICAN ROYAL FERN -Osmunda regalis var. spectabilis- Wide mound of spectacular, unique broadly ovate fronds on long, trunk like stems; Stunning! Plant in nearly full sun to full shade & moist, acidic soil. Will tolerate very wet soil. Zones 2 to 10. Height: 2 to 4 feet. Deciduous. **\$12.00** 

**APPLECOURT PAINTED FERN** - Athyrium niponicum 'Applecourt'- A spreading mound of spectacular color zones of burgundy, grey & dark green w/ added heavy cresting of each frond creating a fuller delicate appearance. Plant in light shade for best affect otherwise partial sun to full shade. 12-24 inches tall. Zones 3 to 8. Deciduous. **\$12.00** 

ASIAN ROYAL FERN - Osmunda japonica- Upright mound of attractive, narrow, thick fronds; A dimorphic fern. Plant in partial sun in moist soil. Zones 6 to 9. Height: 1 1/2 to 3 feet. Deciduous.

ASIAN SABER FERN -Polystichum neolobatam- A beautiful, reliable fern for every shade garden w/ attractive erect, glossy & slightly grooved fronds. Plant in partial sun to full shade & well drained, acidic, moist soil. Zones 5 to 8. Height: 18" to 24". Evergreen. **\$12.00** AUSTRALIAN TREE FERN- Cyathea cooperii- Fast growing, narrow trunked, yet tall tree fern is an showy garden speciman to make a bold garden statement w/ fronds eventually reaching 15 feet long. Protect crown & trunk from freezing. Plant in partial sun & well drained, moist soil. Can reach 40 feet tall. Zones 9-11. Evergreen. **\$12.00** 

**BARNES MALE FERN** -Dryopteris filix-mas Barnesii-Tall, very upright & very narrow yet graceful fronds 3-4 inches wide w/toothed pinnae reaching up to 4 feet. Makes a distintive specimen fern. Plant in partial sun to full shade & well drained soil. Drought tolerant once established. Zones 4 to 8. Semi-Evergreen.

**BEAUTIFUL WOOD FERN** -Dryopter is pulcherrima- Elegant fern from the Himalayas w/ dense, thick pinnae on 2 foot blades. New fronds are a bright green. Plant in partial sun to full shade & well drained moist soil. Size: 2' to 3'. Zones 6 to 9. Evergreen. **\$13.00 BIG LEAF HOLLY FERN** -Cyrtomium macrophyllum- Upright arching yellowish-green fronds & large terminal leaflets w/ up to 8 pairs of pinnae w/ smooth margins. Plant in afternoon to full shade & well drained, moist soil. Zones 6 to 10. Height: 12" to 30". Semi-Evergreen **\$12.00** 

**BRILLIANCE AUTUMN FERN** -Dryopteris erythrosora 'Brilliance'- Young fronds are lustrous & have an orange-coppery pink color that enlivens the garden landscape. The fronds at maturity age to a glossy green sheen. Plant in partial sun to full shade & well drained, moist soil. Height: 12"-24" tall. Zones 5 to 8. Evergreen.

**BUTTON FERN** - Pallaea rotundifolia- Attractive, dense mound of round, glossy dark green pinnae bearing up to 30 pairs per stem. Makes a showy potted plant. Plant in light or afternoon shade & well drained, acidic, moist soil. Zones 9 to 10. Size: 6" to 18". Evergreen. **CARROT FERN** - Onychium japonicum- Arching clump of finest lacy light green fronds. Plant in nearly full sun to full shade in well drained, moist soil. Carrot ferns are not drought tolerant. Size: 16". Zones 8 to 10. Evergreen. **\$12.00** 

**CHRISTMAS FERN** - Polystichum acrostichoides - Semi-upright, arching, polished green, lanceolate fronds w/20-30 pairs of pinnae. Plant in partial sun to full shade & well drained, moist soil. Zones 3 to 9. Size: 12" to 24". Evergreen.

**CINNAMON FERN** -Osmundadastrum cinnamoea- Upright, arching plume-like green sterile fronds w/ attractive, cinnamon colored fertile fronds in the center. Makes a showy display. Plant in partial sun to full shade & moist soil. Zones 2 to 10. Height: 3 to 5 feet tall. Deciduous.**\$13.00** 

**CLIVICOLA HOLLY FERN**-Cyrtomium fortunei var. clivicola-More compact form of C. fortunei, upright arching soft yellow-green fronds made of 12 to 25 pairs of angled eaflets. Plant in afternoon to full shade & well drained, moist soil. Height: 24". Zones 5 to 10. Evergreen. **CRESTED HART'S TONGUE FERN**-Asplenium (Phyllitis) scolopendrium 'Cristata'-Semi-upright straped fronds are erect w/heart shaped bases & attractively crested apexes. Plant in partial sun to medium shade in well drained, moist soil, responds well to basic soil w/ lime added. Zones 4 to 9. Size: 12" to 24". Evergreen.

**CRESTED MALE FERN** - Dryopteris filix-mas 'Fluctuosa Cristataa'~ Robust, shuttlecock fronds w/ each wavy pinnae crested & crisped w/ green tassels atop the frond tops. Plant in partial sun to full shade & well drained soil. Size: 15". Zones 4 to 8. Semi-Evergreen. **CRESTED SURF PAINTED FERN** - Athyrium niponicum 'Crested Surf'-Dense, spreading mound of spectacular color zones of burgundy, grey & dark green w/ added double crested tips. Plant in arfternoon to light shade for best affect. 20-24 inches tall. Zones 3 to 8; Deciduous. **\$16.00** 

**CURLED GOLDEN SCALED MALE FERN** - Dryopteris affinis crispa-Tall, magnificent fern w/ wavy margined pinnae & new growth of bright yellow green, reaching up to 4 feet. Plant in partial sun to full shade & well drained soil. Zone 4 to 8. Height 3-4 feet. Evergreen. **\$12.00 DAHLEM SOFT SHIELD FERN-** Polystichum setiferum 'Dahlem' - Dense, upright, lustrous lacy fronds reaching up to two 2 1/2 feet tall. Plant in partial sun to full shade soil. Zones 5 to 9. Size: 30". Evergreen.

DIVIDED SOFT SHIELD FERN - Polystichum setiferum 'Divisilobum'- See ALASKA FERN \$12.00

**DIXIE WOOD FERN** -Dryopteris x australis- Attractive upright, dark green lance shaped fern that is great in a woodland setting or are wetter area of the garden. Plant in low sun to full shade in well drained, moist soil. Height: 4 to 5 feet tall. Zones 5 to 9. Semi Evergreen.**\$12.00** 

**DRAGON TAIL FERN-** Asplenium ebenoides- Pefect rock garden or foreground showpeice fern w/narrowly triangular, lanceolate blades that are divided & deeply toothed w/ elongated narrow 'tails'. Plant in partial to moderate shade. Zones 5 to 8. Size: 6"-12". Evergreen. **DRYOPTERIS COREANO MONTANA FERN**-Dryopteris coreano ssp. montana- Rare fern w/ upright, gracefully arching, soft dark green fronds. Species from Northeast Asia. Plant in partial sun & well drained soil. Zones 6 to 9. Height: approx. 30". Evergreen.

**DWARF CONGESTED SOFT SHIELD FERN** -Polystichum setiferum 'Congestum Cristatum'- Upright, very showy, densely compressed, overlapping pinnate fronds w/ mildly crested tips; Great in a front border or specimen planting. Plant in partial sun to full shade w/ well drained, moist soil. Height 6"-12" inches Zones 5 to 8. Evergreen.

**DWARF CRISPED GOLDEN SCALED MALE FERN** -Dryopteris affinis 'Crispa Gracilis'- Evergreen upright, very curled & crumpled & fastigiated forest green dwarf fern suggestive of a miniature conifer; Favorite foreground fern. Plant in partial sun to full shade & well drained soil. Height: 12". Zones 4 to 8. Evergreen.

**EARED LADY FERN**-Athyrium otophorum-This remarkable fern is a conversation piece w/its unusual frond coloring that makes a dramatic addition to the garden. Its short fronds are triangular, flat & pale green & the young fronds have maroon brown rachis (stems) & stipes. Plant in afternoon to full shade. 12-18 inches tall. Zones 5 to 9, Semi-evergreen.

**EAST INDIAN HOLLY FERN-** Arachniodes simplicior- A remarkable hardy fern w/ gorgeous waxy, dark green segments & yellow bands running down the centers. Plant in afternoon to full shade & well drained, moist soil. Height: 12"-18". Zones 6 to 10. Evergreen.

**FIVE FINGER MAIDENHAIR FERN** -Adiantum pedatum- Purple-black stripes hold fronds that are forked into two major branches that curl with six to eight pinnea per branch. Plant in afternoon to full shade & well drained, moist soil. Height: 18" to 24". Zones 3 to 8. Deciduous. **\$12.00** 

FORKED MALE FERN -Dryopteris filix mas 'Furcans'- Showy, robust, upright, frond with widely spaced narrow pinnae with terminal forked crests atop the frond tips. Plant in partial sun to full shade & well drained soil. Size: 2 to 3 feet. Zones 4 to 8. Semi-Evergreen. **\$12.00** FORTUNE'S HOLLY FERN -Cyrtomium fortunei- Very attractive, upright arching soft green fronds that have 12 to 25 pairs of leaflets. Plant in afternoon to full shade & well drained, moist soil. Height: 18" to 30". Zones 5 to 10. Evergreen.

**FRAGRANS MAIDENHAIR FERN** - Adiantum fragrantissimum raddianum - Lush mound of medium green delicate looking foliage w/ bipinnate to tripinnate fronds. Plant in partial shade & well drained, moist soil. Zones 8b to 11. Height: up to 12". Evergreen.

**FRITZ LUTHI MAIDENHAIR FERN** - Adiantum raddianum 'Fritz Luthii'- Lush mound w/ deeply lobed, triangular shaped fronds, delicate looking bright green aging to blue-green foliage. Plant in light to afternoon shade & well drained, moist soil. Zones 9 to 11. Height: 12" - 24". Evergreen.

**GHOST PAINTED FERN** - Athyrium 'Ghost'- A strong, tall growing, ghostly mound of steely grey swords. Plant in afternoon to dappled shade w/ moist, well drained soil. 30"-36" tall. Zones 3 to 8; Clumping & Deciduous. **\$12.00** 

**GOLDEN SCALED MALE FERN 'THE KING'-**Dryopteris affinis Cristata 'The King'- Tall, graceful arching fronds 6 inches wide with lightly crested leaflets. Spring growth is covered in lustrous golden scales. Plant in partial sun to full shade & well drained soil. Height: 2 to 4 feet tall. Zones 4 to 8. Evergreen. **\$12.00** 

**GOLDEN ZEBRA BAMBOO FERN** - Coniogramme emeinsis 'Golden Zebra'- Unique bamboo fern w/thick, glossy green & golden barred, ribbon like, arching foliage w/approx. 10" long lancelot pinnae. Semi stoloniferous rhizomes. Plant in partial to light shade in well drained, moist soil. Size: 24". Zones 7b to 10. Semi-Evergreen.**\$15.00** 

**GOLDIES WOOD FERN** -Dryopteris goldiana- Stout & erect w/ variable shades of blue green to glowing green fronds w/ 15-20 pairs of pinnae from an impressively large crown. Grow in light shade & moist, well drained soil. Zones 3 to 8. Size: 3' to 4'. Deciduous.\$12.00 GODZILLA PAINTED FERN -Athyrium niponicum 'Godzilla'- Spreading mound has a spectacular show of tri-color fronds w/ zones of burgundy, grey & dark green. Excellent performer. Plant in light shade for best affect otherwise partial sun to nearly full shade. Size: 3' x 6'. Zones 5 to 9; Deciduous. \$12.00

**GREEN ROCK FERN** - Pallaea viridis- Attractive, dense mound of lobed to tri-lobed, dark green pinnae on black stems. Plant in light or afternoon shade & well drained, acidic, moist soil. Zones 7b to 10. Size: 18". Semi-Evergreen.

HARD SHIELD FERN -Polystichum aculeatum- Strong growing fern w/ dark green, arching fronds having 25-35 pairs of pinnae w/ pointed spine tipped pinnules. Plant in afternoon to full shade & well drained, moist slightly alkaline soil. Zones 4 to 9. Size: 2 to 3 feet. Evergreen. HAIRY LIP FERN -Cheilanthes lanosa- Sweet rock garden fern w/ upright soft grey green fronds made up of 10-15 pairs of pinnae w/ a reddish undercoat of hairs. Plant in light shade to full sun in well drained soil. Zones 5 to 9. Size: 6"-12". Evergreen. \$12.00

**HART'S TONGUE FERN** -Phyllitis scolopendrium- Upright fronds are erect w/h heart shaped bases & pointed apexes. Plant in partial sun to full shade in well drained, moist soil, responds well to basic soil with lime added. Zones 4 to 9. Size: 12" to 24". Evergreen.

**HERRENHAUSEN SOFT SHIELD FERN-** Polystichum setiferum 'Herrenhausen' - Very showy display of dense, soft, dark green fronds arranged in shuttlecocks. Plant in partial sun to full shade w/ well drained, moist soil. Size: 2-3 feet. Zones 5 to 8. Evergreen. **HIMALAYAN MAIDENHAIR FERN** -Adiantum venustum- Lush, beautiful mound of medium green delicate looking foliage w/ broadly triangular, tripinnnate fronds on black stipes. New growth is flushed salmon to bright bronze pink colored frothy fronds. Plant in light shade

## VISIT:WWW.SEBRIGHTGARDENS.COM

& well drained, moist soil. Size: 12" to 18". Zones 5 to 9. Evergreen.

JAPANESE BAMBOO FERN - Coniogramme japonica - Unique fern with glossy green, thick, ribbon like foliage of approx. 10" long lancelot pinnae. Semi-stoloniferous rhizomes. Plant in afternoon to full shade in well drained, moist soil. Size: 24". Zones 7 to 10. Semi-Evergreen. **\$16.00** 

JAPANESE BEECH FERN - Thelpteris decursive pinnata- Beautiful, upright, arching, bright green, feather-like fronds. Makes an excellent ground cover or mass planting display. Plant in partial sun to full shade. Zones 4 to 9. Height: 1 to 2 feet. Stoloniferous, Deciduous. JAPANESE HOLLY FERN - Cyrtomium falcatum 'Rochfordianum'- Long arching glossy dark green fronds that are 4-7 inches wide by two feet long. Fronds have up to 14 pairs of glossy leaflets. Plant in afternoonto full shade & well drained, moist soil. Zone 6 to 10. Height: 18" to 30". Evergreen.

**JAPANESE PAINTED FERN** -Athyrium niponicum pictum- A spreading mound of a spectacular show of tri-color fronds w/ zones of burgundy, grey & dark green. Plant in afternoon to light shade. 12-24 inches tall. Zones 4 to 9; deciduous. **\$12.00** 

**JEWELED CHAIN FERN** -Woodwardia unigemmata-Huge cascading, graceful fronds w/ new, pinnate blades glossy red that age to deep green. Thick, wide pinnae make up to a 4 foot frond. Plant in partial sun to full shade & moist soil; never drying out. Zones 8 to 10. Height: 3 to 7 feet. Evergreen. **\$12.00** 

**JURASSIC GOLD WOOD FERN**- Dryopteris wallichiana 'Jurassic Gold'- Arching mound of stiff, handsome dark green fronds w/ reddish black stems & scales w/ young fronds golden orange fading to bright golden-yellow. Plant in in afternoon to full shade & moist, well drained soil. Zones 6 to 8. Height: 2 1/2 to 5 feet tall. Evergreen.**\$16.00** 

**KOREAN ROCK FERN** -Polystichum tsus-simense- One of the nicest small hardy ferns w/ shiny dark green fronds that are upright & stiff w/ attractive black veins; Makes a great border or potted plant. Plant in afternoon to full shade & well drained, moist soil. Height: 8" to 18". Zones 6 to 8. Evergreen.

LACE FERN -Microlepia strigosa-Lacy graceful foliage forming a thick, attractive clump. Fern is tougher than it looks & does well in pots as well as the garden. Plant in partial sun to full shade & well drained, moist soil. Height: 12" to 24". Zones 6 to 10. Semi-Evergreen. LADY FERN -Athyrium filix femina-Broad, medium green fronds w/20-30 pairs of pinnae. Produces new fronds throughout the season. Plant in afternoon to full shade in moist, well drained soil. 3-6 feet tall. Zones 4 to 8, Deciduous.

LADY IN RED FERN - Athyrium angustum forma rubellum- A graceful clumping fern with medium green fronds accented nicely w/vibrant burgundy stems. Plant in low sun to full shade in moist but well drained, rich humus soil. Avoid Nitrogen fertilizer to enhance the red color of the stems. 30-36 inches tall. Zones 3 to 8, Deciduous. **\$12.00** 

**MAIDENHAIR SPLEENWORT** - Asplenium trichomanes - Perfect rock garden or foreground showpiece fern w/ dark stems & 20 to 30 pair of round to oblong matte green pinnae. Plant in partial to moderate shade. Size: 4"-8". Zones 3 to 9. Evergreen.

**MAIRIS'S MAIDENHAIR FERN**-Adiantum x mairisii-Lush mound of bright green, delicate looking foliage w/bipinnate to tripinnnate fronds. Plant in partial shade & well drained, moist soil. Height: 12" to 24". Zones 7 to 10. Evergreen.

**MAKINO'S HOLLY FERN** - Polystichum makinoi- Strong growing fern w/ forest green fronds & prominent straw brown stipes. Plant in afternoon to light shade & well drained, moist soil. Height: 1 1/2 to 2 1/2 feet. Zone 5 to 9. Evergreen.

**MALE FERN-** Dryopteris filix-mas- Upright European fern that is great in a woodland setting, can tolerate sun if soil is moist, but well drained. Otherwise, plant in partial sun to full shade & well drained soil. Zone 4 to 8. Height: 2 to 4 feet tall. Deciduous.

**MANY FINGERED MALE FERN** -Dryopteris filix-mas 'Linearis Polydactyla'- Upright very airy, thin, dark green fronds w/ very narrow, leathery leaflets that branch out to crested & multiforked tips. Plant in nearly full sun to light shade & well drained, moist soil. Height: 2-3 feet. Zones 3 to 8. Semi-Evergreen.

**METALLIC PAINTED FERN** - Athyrium niponicum metallica- A spreading mound of elegant, wine-red fronds w/ a silvery sheen. Plant in light shade for best affect otherwise afternoon to nearly full shade. 12" to 24" tall. Zones 4-9. Deciduous.

**MEXICAN POLYPODY FERN** - Polypodium guttatum- Dense, clumping fern with very upright, thick forest-green fronds with oblong, wide pinnae. Plant in partial to full shade. Height: 15" to 20". Zones 7b to 10. Evergreen. **\$15.00** 

**MINI HOLLY FERN** -Cyrtomium falcatum. var. maritimum-Small fern w/upright arching shiny green fronds & large terminal leaflets. Fronds have up to 8 pairs of pinnae w/smooth margins. Plant in partial sun to full shade & well drained, moist soil. Zones 6 to 10. Height: about 6" Semi-Evergreen. **\$12.00** 

**MOSSY SOFT SHIELD FERN-**Polystichum setiferum 'Plumosum Densum'- Showy,feathery finely divided & heavily congested overlapping pinnae. Plant in afternoon to full shade with well drained, moist soil. Zones 6 to 9. Evergreen. **\$12.00** 

**MOTHER FERN**-Asplenium bulbiferum- Cascading mound thick, shiny bright green, finely cut fronds that produce plantlets. Makes a great houseplant. Plant in low light, dappled to deep shade and well drained, moist, acidic soil. Zones 9 & 10. Size: 2 to 4 feet. Evergreen. **NARROW LEAF BAMBOO FERN**-Coniogramme japonica var. gracilis-Unique fern w/h glossy green, narrow, ribbon like foliage of approx. 10" long pinnae that taper at both ends. Semi-stoloniferous rhizomes. Plant in dappled to full shade in well drained, moist soil. Size: 12" to 18". Zones 7b to 10. Semi-Evergreen. **\$14.00** 

**ORIENTAL CHAIN FERN** -Woodwardia orientalis- Huge cascading, graceful fronds w/ new pinnate blades glossy bronze-red that age to bright green. Thick, wide pinnae make up to a 4 foot frond & produce 100's of plantlets on the pinnae. Plant in partial sun to light shade & moist soil. Zones 8 to 11. Size: 4'x 6'. Evergreen. **\$12.00** 

**ORIENTAL OSTRICH FERN** - Matteuccia orientalis- Open, graceful arching fronds are large & plume like w/ wide lightly curled leaftlets. Plant in light sun to full shade & moist soil. Zones 5 to 8. Height: 1.5 to 4 feet tall. Stoloniferous & Deciduous. **\$12.00** 

**PARSLEY LEAF MALE FERN** - Dryopteris filix mas 'Parsley'- Crinkled parsley like fronds with each wavy pinnae crested & crisped. Plant in partial sun to full shade & well drained soil. Size: 18" to 24". Zones 4 to 8. Semi-Evergreen.. **\$13.00** 

**PEARLY WHITE PAINTED FERN** - Athyrium niponicum pictum 'Pearly White'- An ivory white painted fern w/ white centers & light green edges. Plant in afternoon to light shade with moist, well drained soil. Height: 14"-18". Zones 4 to 9. Deciduous. **\$13.00** eason. Very cute! Plant in partial sun to full shade in moist, well drained soil. Height: 6" to 12". Zones 4 to 8. Deciduous. **\$13.00** 

**PEWTER LACE PAINTED FERN** -Athyrium niponicum pictum 'Pewter Lace'- A spreading mound of lacy, pewter metallic fronds with burgundy purple midribs. Nice contrasting colors. Plant in afternoon to light shade with moist, well drained soil. Size: 18". Zones 4 to 9. Deciduous. **\$12.00** 

**PINDER'S GOLDEN SCALE MALE FERN** - Dryopteris affinis 'Pinderi'-Tall, upright, narrow, sharply pointed, graceful fronds are chartreuse aging to dark green in summer. Plant in partial sun to full shade & well drained soil. Height: 3'-4' Zones 4 to 9. Semi-Evergreen.

**PRICKLY HOLLY FERN**-Polystichum rigens-Narrowly triangular, bipinate evergreen fronds w/spine tipped falcate pinnules. Very showy. Plant in partial to full shade & well drained soil. Height: 12"- to 16". Zones 5-9. Evergreen. **\$14.00** 

**PROLIFEROUS AUTUMN FERN** -Dryopteris erythrosora prolifica- Finely cut, narrow, leathery fronds whose young fronds are a pink bronze color that age to dark green; Very attractive. Plant in partial sun to full shade & well drained, moist soil. Height: 14" to 16". Zones 5 to 8. Evergreen. \$12.00

**PURPLE ROYAL FERN** -Osmunda regalis purpurascens- Wide mound of very attractive, unique broadly wine-purple, ovate fronds that age to green on long attractive purple, trunk like stems; Stunning! Plant in nearly full sun to full shade & moist, acidic soil. Height: 2 to 6 feet. Zones 2 to 10. Deciduous. **\$12.00** 

QUILTED HART'S TONGUE FERN - Asplenium (Phyllitis) scolopendrium 'Angustifolia'- Semi-upright strapped fronds are erect with heart shaped bases & pointed apexes & tightly crinkled margins. Plant in partial sun to full shade in well drained, moist soil, responds well to basic soil with lime added. Size: 12" to 24". Zones 4 to 9. Evergreen. **\$12.00** 

**RED BEAUTY PAINTED FERN** -Athyrium niponicum 'Red Beauty'- A spreading mound of arching silvery green triangular fronds w/bright burgundy red stems. Aging to intense burgundy red. Plant in light shade or afternoon shade. Size: 12-16 inches. Zones: 4 to 9. Deciduous. **RED VENUS MAIDENHAIR FERN** -Adiantum raddianum 'Red Venus'- Lush mound w/ new red hued, aging to light green, delicate looking foliage w/ bipinnate to tripinnnate fronds. Plant in light to afternoon shade & well drained, moist soil. Zones 8b to 10. Height: 12" - 24". Evergreen.

**REGAL RED PAINTED FERN** -Athyrium niponicum 'Regal Red'- A spreading mound of ruffled fronds w/ dark violet interiors & bright silver edges. Plant in light shade for best affect otherwise partial sun to full shade. Size: 12-24 inches. Zones 4 to 9; Deciduous. **\$12.00 REMOTE WOOD FERN** -Dryopteris remota- Bright green upright fronds w/ a bushy appearance. Laceolate blades have 20 or less pairs of pinnae. Makes a stunning specimen. Plant in light shade & well drained soil. Height: 24" to 36". Zones 4 to 8. Semi-Evergreen. **ROBUST CONTORTED FELT FERN** -Pyrrosia lingua var. 'Eboshi'- Very thick, leathery, curled green fronds about 2" wide & 8"-10" long; Very impressive. Plant in partial sun to light shade well drained soil, does well on sloping ground or well drained pot. Size: 8" to 15". Zones 8 to 10. Evergreen. **\$16.00** 

**ROBUST MALE FERN** - Dryopteris x complexa- A huge, upright fern of which the weight of the massive dark green fronds gracefully arch. Plant in partial sun to full shade & well drained soil. Height: 3 to 5 feet tall. Zones 5 to 9. Semi-Evergreen. **\$12.00** 

**ROTSTIEL LADY FERN**- Athyrium filix-femina 'Rotstiel'- Broad, medium green fronds on vibrant burgundy stems. Plant in light to full shade in moist, well drained soil. 18-45 inches tall. Zones 4 to 8. Deciduous.**\$12.00** 

**ROYAL FERN** -Osmunda regalis- Wide mound of very attractive, unique broadly ovate fronds on long, trunk like stems; Stunning! Plant in nearly full sun to full shade & moist, acidic soil. Height: 2 to 6 feet. Zones 2 to 10. Deciduous.

**SARAH LYMAN'S FERN** -Polypodium californicum 'Sarah Lyman'-New fronds are bright chargtreuse, aging to green w/ arching broadly oblong, wide blades & toothed like finely dissected pinnae. Semi- Stoloniferous, creeping fern. Drought tolerant once established. Plant in partial to full shade. Height: 12" to 15". Zones 8 to 10. Dormant when dry conditions, otherwise Evergreen. **\$15.00** 

**SENSITIVE FERN** -Onoclea sensibilis- Erect graceful plume-like green sterile fronds followed by attractive, beadlike fertile fronds. Makes an excellent ground cover or mass planting display. Plant in partial sun to full shade & moist soil. Zones 2 to 10. Height: 2 to 3 feet tall. Semi- stoloniferous & Deciduous.

SICKLE LEAVED HOLLY FERN -Cyrtomium devexiscapulae- Showy, unusual holly fern w long arching glossy dark green fronds that have sickle shaped pinnae. Plant in afternoon to full shade in well drained, moist soil. Zones 6 to 9. Height: 20" to 30". Evergreen. **\$12.00** SHAGGY WOOD FERN -Dryopteris cycadina-Stiff, leathery, very dark green fronds w/ black scales & stems that are very decorative in shady gardens or woodland settings. Plant in afternoon to full shade & moist, well drained soil. Zones 5 to 8. Height: 24" to 42" tall. Semi-Evergreen.

**SHINY BRISTLE FERN-** Arachniodes davalliaeformis- The tough, yet graceful fronds almost appear to made of plastic. Quite showy w/ 2 foot long triangular fronds that are glossy dark green; Pest resistant. Plant in low sun to full shade & well drained, moist soil. Zones 7 to 10. Height: 12" to 20" Semi-Evergreen.

**SIEBOLD'S WOOD FERN** -Dryopteris sieboldii- Handsome, arching mound of frosty green, thickly textured, lanceolate fronds w/ two to five pairs of undivided pinnae plus a long undivided terminal pinnae. Plant in low sun to full shade in well drained, moist soil. Size: 2 to 4 feet. Zones 6 to 9. Evergreen.

**SILVER FALLS PAINTED FERN** - Athyrium niponicum 'Silver Falls'- A silver patterned painted fern highlighted with purpish-red veining. Plant in afternoon to light shade with moist, well drained soil. Height: 12"-18". Zones 4 to 9. Deciduous. **\$12.00** 

**SNOWFLAKE MAIDENHAIR FERN** - Adiantum raddianum variegatum - Lush mound of light green w/ white speckling, delicate looking foliage w/ bipinnate to tripinnnate fronds. Plant in light to afternoon shade & well drained, moist soil. Zones 8B to 10. Height: 12" - 24". Evergreen.

**SOUTHERN WOOD FERN** -Dryopteris ludoviciana- Attractive shiny dark green, lance shaped fronds that is great in a swampy or wet area of the garden. Has a spreading habit. Plant in light sun to full shade in nearly constant moist soil. Height: 2 to 4 feet. Zones 6 to 9. Semi-Evergreen. **\$12.00** 

**STABLERI GOLDEN SCALE MALE FERN** -Dryopteris affinis 'Stableri'-Tall, upright parsimonious yet graceful fronds 3-4 inches wide reaching up to 4 feet. Plant in partial sun to full shade & well drained soil. Zones 4 to 8. Semi- Evergreen. **\$13.00** 

**SUNSET FERN**- Dryopteris lepidopoda- Fronds emerge in rich decorative hues of salmon, orange, pink & deep rose that subside to warm green; A jewel for average soil. Plant in in afternoon to light shade & moist, well drained soil. Zone 6 to 9. Height: 24" to 30" tall. Evergreen. **\$12.00** 

**TASMANIAN TREE FERN** -Dicksonia antarctica- Evergreen tree fern is an excellent garden speciman to make a bold garden statement w/ fronds eventually reaching 6-10 feet long. Protect crown from hard freezing. Plant in nearly full sun to light shade & well drained, moist soil.Can reach 30 feet tall. Zones 8-11. Evergreen. **\$13.00** 

**TASSEL FERN**- Polystichum polyblepharum-Bipinnate fronds that are very lustrous & dark green, new growth emerges early. Plant in mostly shade in well drained moist soil. 1 1/2 to 3 foot fronds. Zones 5 to 9. Evergreen.

**TOKYO WOOD FERN-**Dryopteris tokyoensis- A unique, stiffly erect, narrow fronded fern that adds great texture & form for the garden; vigorous grower. Plant in afternoon to full shade & moist, well drained soil. Height: 18" to 36" tall. Zones 5 to 8. Deciduous.

**UNDULATING HART'S TONGUE FERN**-Asplenium (Phyllitis) scolopendrium 'Undulata'- Semi-upright, wavy, undulating strapped fronds are semi-erect. Plant in partial sun to full shade in well drained, moist soil, responds well to basic soil w/ lime added. Size: 12" to 24". Zones 5 to 9. Evergreen.

VARIEGATED HOLLY FERN - Arachnoides simplicior- see East Indian Holly Fern.

VICTORIA LADY FERN - Athyrium filix-femina 'Victoriae'- Upright, arching mound of medium green fronds whose narrow pinnae cross to form X's & covered w/ crests at end of each tip; Stunning! Plant in afternoon to full shade in moist, well drained soil. Size: 18-24 inches. Zones 4 to 9, Deciduous.

**WALLICH'S WOOD FERN** -Dryopteris wallichiana- Arching mound of stiff, handsome dark green fronds w/reddish black stems & scales: Very decorative in shady gardens or woodland settings. Plant in low sun to full shade & moist, well drained soil. Height: 2 1/2 to 5 feet tall. Zones 6 to 8. Evergreen. **\$12.00** 

**WESTERN SWORD FERN** -Polystichum munitum- Our most popular native fern w/handsome erect & lush sword like fronds add interest to the woodland gardens. Plant in nearly full sun to full shade & well drained, acidic, moist soil. Height: 1 1/2 to 5 feet. Zones 6 to 9. Evergreen.

WHITESIDE BROAD BUCKLER FERN - Dryopteris dilatata 'Crispa Whiteside'- Very ornamental fern with broad triangular & congested, fluffy fronds. Plant in partial sun to full shade & well drained soil. Size: 2-4 feet. Zones 4 to 8. to semi-Evergreen. **\$12.00** 

**WIMSETTI CRESTED BRAKE FERN** - Pteris nipponica Wimsettii- Beautiful, arching mound of narrow green, thickly textured, lanceolate fronds w/ crested pinnae. Plant in filtered- low light in well drained, moist soil. Size: 1 to 2 feet Zones 8b to 10. Evergreen.

**WOLLASTON'S SHIELD FERN** -Polystichum setiferum proliferum 'Wollastonii'- Dense, long lacy soft green fronds reaching up to two feet w/ a nice horizonal growth pattern. Plant in partial sun to full shade w/ well drained soil. Zones 6 to 8. Height: 12"-24". Evergreen. **YABANE-FU FELT FERN FERN** -Pyrrosia lingua 'Yabane-Fu'- Upright thick, leathery fronds are randomly jagged w/ butterscotch yellow splashed throughout the green fronds. Plant in partial sun to light shade well drained soil, does well on sloping ground. Zones 8 to 10. Height: 7". Rhizomatous. Evergreen. **\$16.00** 

#### Water tolerant ferns

Alpine Water Fern American Royal Athyrium filix-femina ferns Chilean Palm Fern Cinnamon Fern Log Fern Oriental Ostrich Fern Ostrich Fern Purple Royal Fern Royal Fern Sensitive Fern Southern Wood Fern Toothed Wood Fern

#### Deer Resistant fern

Alaska Fern Applecourt Painted Fern Asian Saber Fern Branford Beauty Fern Brilliance Autumn Fern Carrot Fern Christmas Fern Cinnamon Fern Cyrtomium Holly ferns Dwarf Crisped G.S.M.F. Dyce's Holly Fern Five Fingered Maidenhair Ghost Painted Fern Godzilla Painted Fern Golden Scale Male ferns Hard Shield Fern all Hart's Tongue ferns Japanese Beech Fern Korean Rock Fern Lady ferns Makino's Holly Mother Shield Fern Ostrich Fern

Japanese Beech Fern Korean Rock Fern Lady ferns Makino's Holly Mother Shield Fern Ostrich Fern All Painted ferns Purple Royal Fern Sensitive Fern Tasmanian Tree Fern Tassel Fern Western Sword Fern

#### **Drought tolerant ferns**

Asian Saber Fern Most Male Ferns Dryopteris filix-mas ferns Licorice Fern Mexican Polypody Fern Plumose Oak Fern Robust Contorted Felt fern Sarah Lyman's Fern Western Sword Fern

#### Sun tolerant ferns

Hairy Lip Fern Tasmanian Tree Fern

-Drought tolerant ferns tend to be sun tolerant as well.

## HOSTAS

Hostas are one of the delights of the shade garden. Sizes range from tiny miniatures to awesome large leaved varieties & from sedate single tone greens, golds, & blues to wildly variegated patterns. Although grown more for foliage than flowers, the flowers are appealing. Most flowers are large enough & filled with enough nectar to attract hummingbirds. Since we offer approximately 500 hosta varieties in this catalog, we have kept the description short & concise. If you are interested in a more detailed description of the following list as well as many more photos, please visit our website: www.SebrightGardens.com. We ship mature, single, double or multiple division (crown) plants (depending on availability). Plants are shipped without soil with roots protected from drying out. Whenever possible, we try & ship hostas with multiple dormant eyes that will reproduce new crowns the following year. Hostas we ship have excellent root systems so that they will re-establish well into your landscape. Hostas are are hardy from Zones 3 to 9.

#### See page 7 for shipping rates & instructions.

#### HOSTA SIZE SCALE FOR MATURE CLUMP

For most hostas, height & width are similar dimensions, vase shaped or upright hostas have more height than width, broad/open shaped are wider than taller

Giant	Height greater than 30"	Medium	Height 13" to 18"
Very Large	Nearly giant size	Small	Height 7" to 12"
Large	Height 23" to 30"	Dwarf	Height 3" to 6"
Medium Large	Height 19" to 22"	Miniature	Height 3" or less

This camera symbol before a hosta name signifies there's a photo of this hosta in catalog; see page 1, 2, 27 & 28 for photos.

**\$13.00** ABBA DABBA DO - Giant- Upright mound of thick, olive green leaves w/ bright yellow margins & widely undulating edges.

14.00 ABIQUA DRINKING GOURD - Large - Impressive clump of rich dark blue-green leaves W/ powdered grey undersides cupped & puckered; Can hold rain in leaves; Nice effect. White flowers.

 $13.00 \qquad \text{ABIQUA MOONBEAM} \ \text{-} Large- \ \text{Leaves emerge rich blue-green later taking a chartreuse color w/lighter edges}; \ \text{Excellent grower}.$ 

15.00 ALICE IN WONDERLAND - Medium - Broad, golden yellow leaves framed by bright green borders that hold all seasons.

**19.00** ALL THAT JAZZ - Very Large-Semi upright mound of large, heart shaped, thick, dark green leaves w/ creamy yellow margins.

**10.00** ALLAN P. McCONNELL - Small- Compact clump of lance shaped upright dark green leaves edged in white. Makes a great edger.

16.00 ALLEGAN FOG -Medium-Twisted greenish white leaves w/ olive green flecked centers & dark green margins; Very striking!
 20.00 ALLIGATOR ALLEY -Medium Large- Dense mound of thick, satiny & intensely seersuckered leaves w/ chartreuse centers aging to golden yellow with wide, dark green margins; Pest resistant. Pale lavender flowers.

9.00 AMBER TIARA - Small- Spreading mound thick, creamy yellow leaves; vigorous grower. Deep purple flowers in late spring.

16.00 AMERICAN HERO - Medium - Thick, smooth, lightly twisted, w/ green flecks in the pure white centers w/ wide, dark green margins.

23.00 APPLE CANDY - Medium- Satiny, Dense mound of heavy textured soft green leaves w/ yellow margins. Then age in summer to yellow leaves with white margins. Bell shaped, lavender flowers in late July into August.

APPLETINI - Dwarf - Dense mound of attractive thick & smooth, bright shiny lemon yellow leaves aging to apple green in summer.
 ARC DE TRIUMPHE - Large - Arching mound of heart shaped dark green leaves w/ wide variable yellow margins & prominent veins.

**15.00 ATLANTIS** - Giant- Upright mound of thick, olive green leaves w/ wide bright yellow margins & attractive undulating edges.

13.00 ATOM SMASHER - Dwarf- Lance shaped yellow leaves w/ very ruffled edges. Red & yellow seed pods.

19.00 AUTUMN FROST - Medium- Very thick, intense blue leaves surrounded by very wide, bright gold margins; Stunning!

- **AZURE FRILLS**-Medium-Arching mound of thick, pointed, powder blue leaves w/rippled margins ages to blue-green in summer.
- **18.00** BABY BLUE EYES Dwarf Dense mound of thick, heart shaped, very blue leaves. Pale lavender flowers

**17.00** BABY BOOTIES - Dwarf - Compact mound of heart shaped green leaves w/irregular creamy white margins. Lavender flowers.

**16.00 BATTLE STAR** - Medium- Semi-upright mound of thick & smooth, blue green leaves w/ chartreuse margins that age to yellow.

**18.00 BEDAZZLED**-Small-Compact mound of thick, corrugated, blue green leaves w/wide, bright yellow margins. Lavender flowers.

**14.00 BEDFORD'S RISE AND SHINE** - Small- Thick & smooth, glossy green leaves w/ creamy white margins; Excellent grower.

19.00 BEN VERNOOIJ - Medium - Very thick, intense blue leaves surrounded by bright gold borders that age to creamy white in summer.
 12.00 BETCHER'S BLUE - Medium - Dense mound of rich blue, cupped & puckered leaves; Pest resistant. Tinted lavender white flowers.

16.00 BEYOND GLORY - Medium/Large- Showy clump of, thick, heart shaped gold leaves w/ wide dark green rippled margins.

- BIG DADDY Large Intense, glaucous blue leaves are heavily corrugated, cupped, puckered & seersuckered; Pest resistant.
  BIG SAM Giant Broad mound of wavy dark green leaves w/ impressive pie crust edges. Pale lavender flowers.
- 12.00 BINGO Medium Nicely corrugated blue-green leaves are framed by very wide gold margins & leaves have good substance.

15.00 BIRCHWOOD ELEGANCE - Giant- Upright, thick & huge, dark green leaves seersuckered & puckered w/ prominent veins.

12.00 BLACKFOOT - Small/Medium- Dense mound of bright yellow elongated spade shaped leaves on top of red spotted stems.

- 15.00 BLUE ANGEL Giant- Heavily textured & veined, glaucous blue downward arching & undulating leaves; One of the largest blues.
  12.00 BLUE BARON Small- Attractive, open mound of elongated, thick blue leaves; Pest resistant.
- 10.00 BLUE BLUSH Small- Thick, upright mound of heavy substanced, smooth, dark blue wide lance shaped leaves.

8.00 BLUE CADET - Medium - Neat, dense mound of heart shaped blue green leaves, color darkens in summer; Vigorous grower.

9.00 BLUE CLOWN - Small- Thick, round leaves are an intense blue-green & form a dense mound. Light lavender flowers.

12.00 BLUE DANUBE - Medium - Dense, horizontal mound of heavily substanced, corrugated, heart shaped very rich blue leaves. 8.00 BLUE DIAMOND - Medium - Dense mound of soft blue green lightly undulating & arching lancelot leaves; Pest resistant. 10.00 BLUE DIMPLES - Medium- Very thick, puckered, nearly heart shaped, pointed glaucous blue leaves; Vigorous grower. 15.00 BLUE ELF - Small- Nice, compact mound of thick, heart shaped, powdery blue leaves. Vigorous grower. Attractive flowers. 16.00 BLUE HAWAII - Very Large- Upright vase shaped mound of wonderful blue, corrugated heart shaped leaves; Vigorous grower. 11.00 BLUE JAY - Small/Medium-Upright mound of one of the best & most intense blues w/ thick, heart shaped leaves; Pest resistant. 14.00 BLUE MAMMOTH - Very Large- Powder blue, intensely seersuckered & heavily puckered; excellent specimen plant 10.00 BLUE MONDAY - Small-Nice, compact mound of thick, heart shaped, blue green leaves. Beautiful orchid flowers 12.00 BLUE MOON - Small/Medium- Sparkling deep blue, very thick, heart shaped leaves; Pest resistant. White flowers. 10.00 BLUE MOUSE EARS - Dwarf- Very thick, almost rubbery, round, rich blue-green leaves; Pest resistant. A must have! 12.00 BLUE WEDGWOOD - Medium - Heavy substanced bright to deep powdery blue, wedge shaped leaves. **16.00** BLUEBERRY MUFFIN - Medium- Dimpled, round powdery blue leaves on top of red speckled petioles; Makes guite a show. 10.00 BOB OLSON -Small- Narrow dark olive-green leaves edged w/ creamy yellow margins that age to white; Good grower. 10.00 BOLD EDGER - Medium- Dense, irregular mound of prominently veined, olive-green leaves w/ cream margins aging to white. 12.00 BRAVE AMHERST - Medium Large- Thick, seer suckered, light blue leaves w/ creamy yellow margins aging to creamy white. 12.00 BRIDEGROOM - Small- Upward mound of glossy dark olive green leaves, rippled w/ twisted tips curving upwards. 13.00 BRIGHT LIGHTS - Medium - Heavily puckered, very thick, glaucous, chartreuse leaves w/ blue-green margins. 9.00 BROTHER RONALD - Medium- Dense mound of thick, cupped, intense mid to dark blue dimpled leaves; Pest resistant. 20.00 BROTHER STEFAN - Medium Large- Beautiful gold leaves are framed by wide medium green borders & nicely corrugated. 12.00 BULLETPROOF - Medium - Semi-upright mound of stunning narrow heart shaped, intense blue leaves with very thick substance. 10.00 CAMELOT-Medium-Heavily substanced, very round, cupped intense greyish-blue leaves; Seer suckered & puckered @ maturity. 15.00 CAMEO-Miniature-Fabulous dark green leaves w/ creamy white edges, Perfect for rock garden, along a walk or in a trough. 16.00 CANDY DISH - Small/Medium- Dense mound of thick, semi-glossy dark green leaves on purple stems w/very rippled edges. 12.00 CAPTAIN KIRK -Medium Large-Nice substanced, creamy gold leaves in spring aging to yellow then ivory w/ wide dark green margins. Emerges in spring from purple shoots; Good grower. Pinkish lavender flowers from rich violet buds. 9.00 CELEBRATION - Small- Low, dense mound of wavy lance shaped leaves that are bright white w/ dark green edges; Good grower. 12.00 CHAIN LIGHTNING -Medium-Thick, oval, puckered dark green margins w/ creamy white centers. Good grower. 9.00 CHARTREUSE WIGGLES - Miniature - Thick fountain of lance shaped, very ruffled, satiny smooth, bright gold leaves. 17.00 CHINA GIRL -Medium- Vase shaped mound of smooth, shiny green leaves w/ lightly rippled edges atop deep red petioles. 12.00 CHINESE SUNRISE -Small/Medium- Dense, arching mound of lance shaped, glossy, bright yellow leaves aging to light olive green in summer w/ dark olive green edges on red speckled petiols. Light purple flowers in late summer. 14.00 CHOPSTICKS - Small- Upright mound of thick & smooth, sating green leaves w/ white undersides on top of long, very red petioles. 13.00 CHRISTMAS CANDY - Medium- Thick white leaves w/ medium green margins; An improved Night Before Christmas. 12.00 CHRISTMAS TREE - Large-Very thick, deeply veined, heart shaped dark green leaves w/ creamy white edges; Intensely crinkled. 16.00 CITY LIGHTS -Large- Very bright luminescent gold leaves; intensely corrugated w/ great substance. Attractive white flowers. 18.00 CLIMAX -Very Large- Upright clump of lush, thick, corrugated dark green leaves w/ gold margins topped w/ lavender flowers. 20.00 OCOAST TO COAST - Giant- Vase shaped mound of thick, chartreuse yellow aging to bright gold, wavy, corrugated leaves. 12.00 COCONUT CUSTARD - Dwarf-Neat, dense mound of thick, yellow leaves aging to lime-green in summer atop bright purple stems. 17.00 COLOR FESTIVAL - Medium - Creamy white leaves w/ wide dark green margins divided by yellow streaks & lightly rippled edges. 12.00 COLOSSAL - Giant-Huge, almost metallic, green leaves w/nice ruffled edges, veins deeply impressed. Pale lavender flowers. 10.00 COLUMBUS CIRCLE - Medium - Dark green w/ creamy vellow margins changing almost white at bloom time, nice substance. 15.00 CON TE PARTIRO - Dwarf/Small- Slightly rippled blue-green leaves w/ creamy white margins. Excellent grower. 13.00 COOKIE CRUMBS - Miniature - Dense mound of pretty, tear drop shaped green leaves w/ creamy white margins. 10.00 COUNTER POINT - Medium - Narrow heart shaped, chartreuse green leaves w/ thin white margins; Vigorous grower. 18.00 COUNTRY MOUSE - Miniature- Heart shaped blue green leaves w/ pure white margins, perfect for rock garden or in a trough. 15.00 OCREAM TOPPING - Medium - Striking white centers w/ wide dark blue margins surrounding blue green margins on narrow, heart shaped leaves: Excellent substance & pest resistant! Lavender flowers in summer. 7.00 CROWN PRINCE - Small- Open mound of elongated chartreuse leaves aging creamy yellow w/ bright green streaking; Dynamic. 8.00 CRUSADER -Medium- Thick, heart shaped, dark green leaves powdered blue in spring w/ cream borders; Vigorous grower! 12.00 CURLY FRIES - Small- Long, very thick tapered yellow leaves that age to near white & are intensely rippled; Vigorous grower. 12.00 CUTTING EDGE -Large- Dense, tiered mound of mid green leaves w/ blue cast, downward arching & distinctly rippled edges. 19.00 DANCING QUEEN - Large-Bright lemon-yellow wedge shaped leaves w/ wonderful ruffled edges; Good grower. 17.00 DANDY LION - Very Large-Heavily substanced, moderately corrugated, wide, ovate, bright gold leaves. Pale lavender flowers 16.00 DAWES - Medium - Thick & smooth, yellow leaves aging to white surround irregularly streaked light green then dark green margins 16.00 DAWN'S EARLY LIGHT - Medium Large-Brilliant lemon-yellow, corrugated, heart shaped leaves w/ wonderful ruffled edges. DEE'S GOLDEN JEWEL - Large- An upright mound of very thick, rounded w/ a point, golden yellow leaves nicely veined. 8.00 14.00 DEEP POCKETS - Medium - Dense mound of heavily corrugated dark green leaves that are thick, seer suckered & deeply cupped. 12.00 DEEP SPACE 9-Medium-Thick, dark green leaves w/creamy gold margins aging to creamy white in summer, slightly cupped. 11.00 DEJA BLU -Medium- Dense mound of soft blue leaves w/ yellow borders & cream lightning bolts that dance in between. 12.00 **DELIVERANCE** - Medium - Fountain shaped mound of smooth yet wavy satiny blue-green leaves with yellow margins. 14.00 DELTA DAWN -Large- Thick, light apple to chartreuse green corrugated leaves w/ wide white margins; Very stunning!

12.00 DELTA DESIRE - Large - Thick, chartreuse aging to yellow, heart shaped leaves. Pale lavender to near white flowers. 14.00 DESIGNER GENES-Small-Short but wide mound of bright gold leaves on attractive red petioles w/purple flowers; Good grower. 15.00 DEVON GIANT - Giant- Enormous, dense mound of thick, dark blue-green, seersuckered & puckered leaves; Pest resistant. 15.00 DEVON GREEN - Medium - Dense, overlaping mound of heavy textured, shiny, dark olive green leaves; Super performer. 19.00 DIAMOND LAKE - Large- Open mound of thick, heart-shaped & heavily corrugated blue leaves w/ wavy margins. 14.00 DINKY DONNA -Small- Open mound of very thick, dark green leaves w/ attactive chartreuse centers; vigorous grower. 16.00 DINNER MINT - Dwarf- Compact mound of glossy & smooth, chartreuse aging to lemon yellow leaves w/ dark green margins. 10.00 DON STEVENS -Medium- Neat, tight mound of glossy dark green leaves w/ yellow margins aging to white w/ some streaking. 9.00 DORSET BLUE - Small- Round, powdery, heavily substanced, silver blue leaves; Pest resistant. Bell shaped white flowers. 12.00 DRAGON TAILS - Miniature- Fast growing clump of long, narrow ruffled leaves w/ very ruffled edges; Very attractive. 16.00 DREAM QUEEN - Medium- Beautiful dark blue-green leaves w/ narrow chartreuse centers aging to white in summer. 15.00 DREAM WEAVER - Medium- Beautiful dark blue-green margins w/ narrow chartreuse centers aging to white in summer. 10.00 DUST DEVIL - Large- Heavily textured, moderately wavy, dark green leaves w/ wide creamy yellow margins. Lavender flowers. 15.00 EARTH ANGEL - Very large- Heavy textured & veined, huge, heart shaped blue-green leaves w/ creamy white borders; Wow! 10.00 EL CAPITAN - Large- Round dark sage-green, crinkled leaves w/widely margined creamy yellow. Rich mauve bell shaped flowers. 16.00 ELEANOR LACHMAN - Small- White leaves w dark green margins surrounded by blue margins & streaks towards the centers. 16.00 ELECTROCUTION - Small/Medium- Dense mound of narrow green leaves that are twisted as though the plant has been electrocuted with yellow aging to white margins. Excellent grower. Light lavender flowers. 10.00 ELIZABETH CAMPBELL -Medium - Thick, heart shaped, chartreuse to gold leaves w/ wide medium green margins. 18.00 EMERALD CHARGER - Medium/Large-Golden yellow leaves w/ wavy, wide dark green margins. Fragrant, near white flowers. 9.00 EMERALD CITY CHICK - Small- Open mound of smooth, leathery & glossy narrow heart shaped leaves w/ undulating edges. 16.00 EMERALD RUFF CUT - Medium - Open mound of striking bright gold leaves contrasted nicely w/very rippled dark green margins. 16.00 EMERALD TIARA - Small- Dense spreading mound of oval-heart shaped, smooth, emerald gold leaves w/ dark green margins. 20.00 DEMPRESS WU - Giant- Enormous hosta that makes a semi-upright mound of thick, dark green leaves w/ deeply impressed veins. 15.00 ENTERPRISE - Medium Large- Slightly cupped leaves w/ bright white centers & dark green margins; Very showy. 9.00 ERIE MAGIC -Large- Medium green quilted leaves w/ soft gold margins & nice substance; Excellent grower. 14.00 ETERNAL FLAME - Medium - Thick, white leaves some speckled w/ green dots & broad dark green margins; A favorite. 14.00 EXTASY -Small/Medium-Thick, upright wedge shaped creamy white leaves with wide greyish blue margins; Beautiful! 12.00 DEVEDECLARE -Medium- Fiery golden yellow leaves w/ deep green margins, Very showy & good grower. 13.00 FAITH- Medium- Thick, heavily corrugated, nearly heart shaped, rich gold leaves. Near white flowers in early summer. 8.00 FAITHFUL HEART - Small- Oval, bright gold leaves w/ narrow green margins & rippled edges; An excellent grower. 10.00 FANTASY ISLAND - Small- Elongated heart shaped, creamy yellow leaves w/ wide green margins & celadon streaking. 20.00 FASHIONISTA - Medium- Dense mound of bright gold leaves w/ pure white margins on top of attractive pinkish red petioles. 19.00 FAT CAT -Very Large-Thick & round, heavily corrugated medium gold leaves that age to bright iridescent gold; slug resistant. 7.00 FEATHER BOA - Small- Narrow, bright lime yellow, arching leaves aging to chartreuse in summer, edges rippled to kinked. 15.00 FIRE AND ICE -Medium- Thick, smooth, lightly twisted pure white leaves w/ wide dark green margins; A fabulous hosta. 14.00 FIREFLY - Small- Dark Medium green, lanced shaped leaves with creamy yellow aging to creamy white margins; Good grower. 16.00 FIREPLACE -Small- Dark green leaves w/ attractive acid yellow margins on top of bright red, dotted & streaked petioles 20.00 FIRN LINE -Medium- Thick, very blue leaves surrounded by wide, creamy white margins that brighten to pure white. 19.00 FIRST DANCE - Large-Brilliant lemon-yellow, wedge shaped leaves w/ wonderful light green margined, pie-crust edges. 12.00 FIRST FROST -Medium- Thick, blue leaves surrounded by bright gold borders that age to frosty white in summer; Superb! 12.00 FIRST MATE -Small/Medium- Upright fountain of lance shaped, rippled bright gold leaves w/ wide dark green margins. 15.00 FLASH OF LIGHT -Medium- Thick, smooth, pure white leaves w/ wide dark green margins; Holds colors all seasons. 19.00 FLEMISH GOLD - Medium- Upright mound of bright gold, thick, smooth narrow heart shaped, gently rippled leaves. 16.00 FLEMISH SKY -Medium- Heavy substanced smooth, chalky deep blue wedge shaped leaves with white backs; Very showy. 22.00 FORBIDDEN FRUIT - Medium - Stunning, bright orange-gold, very thick leaves w/ wide blue-green margins. Pale lavender flowers. 16.00 FOREST FIREFLY - Dwarf/Small-Striking mound of ovate to heart shaped yellow leaves that age to white w/ dark green margins. 10.00 FOREST SHADOWS -Small- Heart shaped green leaves edged & streaked w/ dark blue-green that lasts all summer. 10.00 FORMAL ATTIRE -Large- Crinkled & pebbled deep blue-green leaves w/ wide creamy borders turning white late spring. 13.00 FRAGRANT DREAM - Large - Upright dark green leaves w/ bright yellow margins; rapid growth. Large, fragrant white flowers. 14.00 FRAGRANT FIRE - Large-Upright mound of lush, shiny green, heart shaped leaves w/ creamy yellow margins atop red petioleS. 12.00 FRAGRANT GOLD - Large- Heavy substanced gold green progressing to gold leaves. Fragrant pale lavender flowers. 14.00 FRAGRANT KING- Large- Frosty green leaves turning glossy later in the season w/bold white edges. Fragrant white flowers. 12.00 FRANCEE -Medium Large- A dense mound of rich dark green leaves w/ distinct white borders; Excellent performer all seasons. 12.00 FRIED BANANAS - Large - Upright clump of beautiful glossy chartreuse-gold leaves; Excellent grower. Fragrant white flowers. 8.00 FRIED GREEN TOMATOES - Large-Upright clump of frosty green leaves turning glossy later in the season. Fragrant white flowers 23.00 FRISIAN PRIDE -Medium- Arching mound of bright gold, smooth, long leaves w/ rippled margins on long stems. 10.00 FROSTED DIMPLES - Small/Med-Thick, pebbled, blue leaves w/ creamy yellow margins; Blue color holds well through summer. 14.00 FROSTED FROLIC -Small- Semi round, blue-green leaves widely edged & streaked w/ creamy yellow. Vigorous grower. 16.00 FROSTED MOUSE EARS - Miniature - Attractive, rich blue-green leaves w/ attractive yellow margins that age to creamy white. 12.00 FROZEN MARGARITA - Large-Upright clump of beautiful glossy chartreuse gold leaves w/ white margins; Good grower. Fragrant.

15.00 FRUIT PUNCH -Medium- Brilliant golden vellow leaves w/ rippled edges on top of speckled, cherry red petioles.

14.00 FUJIBOTAN -Medium-Cascading mound of medium green foliage topped w/ beautiful, fully double lavender flowers. Mature clumps are capable of producing 50+ flowers per stem in mid to late summer.

24.00 FULL FRONTAL -Medium- Emerges in spring with wide bright chartreuse yellow margins w/ narrow blue green centers

surrounded by a white line. Ages later to frosty blue leaves w/blue-green centers surrounded by the white line; Excellent grower.

16.00 GARDEN PARTY - Very Large-Upright mound of bright gold, thick, corrugated leaves w/ narrow green margins. White flowers.

14.00 GARDEN TREASURE - Large-Lush, corrugated, broadly oval dark green leaves w/ bright gold margins. Excellent performer.

10.00 GAY BLADE - Medium - Upright fountain of smooth bluish grey green leaves & ruffled edges of pure white w/ excellent substance. 18.00 GEORGE SMITH -Large- Thick, gold centers w/ wide blue-green margins; very round & puckered.

19.00 GEORGIA SWEETHEART - Medium - Semi upright mound of thick, smooth leaves w/ yellow centers & olive green margins.

13.00 GHOST SPIRIT -Medium- Thick, smooth, heart shaped white leaves misted w/ dark blue-green & widely margined blue-grey.

15.00 GIANTLAND SUNNY MOUSE EARS - Dwarf - Dense mound of thick, heart shaped medium gold leaves; pest resistant.

9.00 GINKO CRAIG - Small- Dark green arching leaves w/ pure white margins, slightly corrugated w/ rippled edges; Good grower.

12.00 GINSU KNIFE -Medium -Very upright clump of wide, undulating shiny olive green leaves w/serrated edges & creamy margins. 14.00 GLAMOUR - Small- Open mound of elliptical creamy yellow aging to white leaves w/ green margins streaking towards center.

10.00 GLORY HALLELUJAH - Large - Thick, glaucous blue-green leaves w/ wide bright gold margins; Good grower & pest resistant.

10.00 GLORY -Medium/Large-Bright vellow, heart shaped, convex or cupped leaves, seersuckered & puckered, edges rippled.

13.00 GOLD REGAL -Giant- Vase shaped mound of thick chartreuse leaves that age to creamy yellow. Greyish-mauve bell flowers

9.00 GOLD STANDARD -Medium Large- Creamy gold in spring turning yellow then ivory w/ dark green margins, slightly cupped.

12.00 GOLDEN FASCINATION - Medium - Large, puchered chartreuse leaves in shade to bright gold w/ some sun, nice substance.

10.00 GOLDEN ORIOLE - Medium - Fountian of bright, glowing gold foliage aging to chartreuse as the season progresses; Vigorous. 10.00

GOLDEN SPIDER -Small- Dense, spreading mound of thick narrow heart shaped chartreuse yellow leaves; Excellent grower.

15.00 **GOLIATH** -Giant- Huge clump of gracefully arching, medium green leaves that are slightly rippled. A rare hosta. 15.00 GOOSEBERY SUNDAE - Medium - Dense mound of thick, dark olive green leaves on top of burgundy red petioles w/ red bleeding

into leaves; Good grower. Attractive lavender purple flowers on red stems in late summer.

12.00 GRACILLIMA YELLOW EDGE -Dwarf- Dense mound of shiny green leaves w/ gold margins that age to white; Good grower.

16.00 GRAND CANYON - Large-Upright mound of large, thick, glossy & deeply veined, long chartreuse leaves w/ heavily ruffled edges.

17.00 GRAND MARQUEE - Medium- Stunning, slightly cupped, blue green leaves w/ gold flame in centers that age to creamy white.

13.00 GRAND SLAM - Medium- Domed mound of thick, very leathery & shiny, dark olive green leaves w/ very rippled edges.

9.00 GRAND TIARA - Small/Medium-Spreading mound of bright green leaves w/ wide creamy yellow edges; vigorous grower.

18.00 GRAY COLE - Giant-Billowing mound of thick, seersuckered & puckered, gray-blue aging to gray-green leaves. Near white flowers 14.00 GREEN ACRES - Giant- Gracefully arching, satiny rich, deeply corrugated, medium green leaves. Lavender flowers.

8.00 GREEN EYES -Miniature-Lots of narrow, lance shaped, rippled bright gold leaves w/ dark green margins; Very fine!

12.00 GREEN GALAXY - Large- Upright mound of thick, dark blue-green puckered, cupped or convex leaves; Showy large green hosta. 17.00 GUARDIAN ANGEL - Very Large- Heavily textured & veined, glaucous blue margins w/ greenish white centers.

14.00 GUN SMOKE - Large-Full clump of wide, very large heart shaped metallic blue leaves w/ prominent veins & wonderful ruffled edges.

10.00 HALCYON -Medium-Heavy textured, very blue leaves; Super performer & pest resistant; Also makes a nice hosta for containers.

15.00 HALF AND HALF - Small/Medium - Smooth & thick, heart shaped leaves w/pure white centers & wide intense blue-green edges.

16.00 **HAMPSHIRE COUNTY** -Medium-Nice mound of broad of heart shaped dark green leaves w/wide variable white margins.

16.00 HANDS UP - Small- Very upright, smooth, very thick, almost rubbery, olive green lace shaped leaves w/ very narrow yellowish gold rippled margins & glossy undersides. Bell shaped lavender flowers in late summer.

12.00 HARPOON - Medium - Dense mound of shiny dark green harpoon shaped leaves w/ wide yellow margins & are moderately wavy. 16.00 HARRIETTE WARD - Giant - Impressive mound of bright gold, thick, ovate shapped, corrugated leaves.

15.00 HARRY VAN DE LAAR - Medium - Smooth, greyish green leaves w/ white backs on red petioles w/ red bleeding into the leaves.

10.00 HARVEST GLOW -Medium Large-Open mound of thick, medium gold, oblong-ovate shaped leaves are lightly wavy & corrugated.

12.00 HEART'S CONTENT - Medium - Showy dark green heart shaped leaves w/ white margins & transitional celadon splashing.

19.00 HEAT WAVE -Medium- Heavily puckered, very thick, glaucous chartreuse leaves w/very wide blue green margins; Showy. 20.00 HER EYES WERE BLUE - Medium - Domed mound of thick, lightly corrugated, intense silver-blue leaves with very rippled edges.

13.00 HIGH TIDE -Medium-Nice, compact clump of frosty blue green, heart shaped leaves. Good grower. Lavender flowers.

15.00 **HOLY MOLE** -Large-Shiny gold leaves w/ wide dark green margins; Excellent grower.

10.00 HONEYSONG -Medium/Large-Dense mound of rich green leaves w/bright yellow edges aging to creamy white; Good substance. 29.00 **HOT KISS** -Medium- Brassy gold leaves w/ powder blue borders; Vigorous grower. Pinkish lavender flowers.

16.00 DHUDSON BAY -Medium- Very thick, round puckered blue green margins w/ creamy centers. Good grower.

20.00 HUMPBACK WHALE - Giant- A massive, dome shaped mound of thick, moderately corrugated, blue-green leaves. Impressive. 10.00 HUSH PUPPIE- Dwarf -Ovate shaped grey-green leaves w/ creamy white margins; Excellent grower.

9.00 HYDON SUNSET - Small- Thick mound of bright yellow lance shaped leaves; Vigorous & rapidly increases to a nice mound.

24.00 HYUGA URAJIRO - Small- Stunning, open mound of spear like, thick frosty blue leaves w/ yellow streaks & white undersides. 8.00 ICE CREAM - Small- Very round, deep dark olive green leaves w/ gold margins; Nice substance & silky texture; Great hosta.

6.00 ILLICIT AFFAIR - Small- Compact mound of oval green leaves w/narrow, bright gold margins & rippled edges; Excellent grower.

17.00 IMP -Miniature-Ovate shaped deep green leaves w/ creamy white margins, perfect for rock garden, along a walk or in a trough.

8.00 INAHO -Small- Thick clump of lanced shaped green leaves heavily streaked w/ gold. Streaking is stable; Excellent specimen!

10.00 **INDEPENDENCE** -Medium- Thick, smooth, dark green leaves w/ wide white margins that are speckled w/ green. 10.00 **INDY PARADE LAP**-Small-Very rippled, lance shaped sating green leaves w/ creamy gold margins. Makes an excellent edger. 15.00 INNNISWOOD - Medium/Large- Stunning open faced clump of thick, crinkled bright gold leaves w/ sharp, dark green margins. 18.00 INSPIRE GREATNESS - Large- Round, soft blue, corrugated leaves w/ yellow margins that age blue-green & creamy white. 17.00 INVINCIBLE SPIRIT-Medium-Upright mound of shiny, light green leaves w/rippled margins on top of cherry red stems. Fragrant. 15.00 **IRISH LUCK** -Medium Large-Thick, glossy, dark green leaves w/pie crust rippled margins; Vigorous. Fragrant lavender flowers. 9.00 **IRON GATE GLAMOUR** - Medium Large- onderful olive green leaves w/ widely margined creamy yellow edges. Fragrant flowers. 20.00 OISLAND BREEZE - Small/Medium- Thick, bright acid yellow leaves w/ wide, attractive dark green margins on top of bright red, dotted & streaked petioles. Centers age to chartreuse in shade & light yellow w/ sun. Lavender flowers in late summer. 12.00 IVORY NECKLACE -Medium-Broad mound of oval, medium green leaves with creamy white edges; Vigorous grower. 17.00 **JABULANI** -Medium Large- Very thick, dimpled, wide chartreuse leaves aging to medium gold w/ attractive green margins. 16.00 JERRY LANDWEHR - Medium Large- Dense mound of white, heart shaped leaves w/ dark green margins. Lavender flowers. 15.00 JIMINY CRICKET - Dwarf- Dense mound of small, round, bright vellow leaves that age to chartreuse later in season; Cute. 14.00 JOLLY GREEN GIANT - Giant- Broadly ovate huge green leaves w/ rippled edges. Pale lavender flowers. 16.00 JOURNEY'S END-Large- Very broad (6' wide) mound of large, heart shaped yellow gold leaves w/wide dark green rippled edges. 10.00 JULIE MORSS - Medium - Dense mound of chartreuse aging to pale yellow leaves w/ medium green, irregular margins. 15.00 JUNE -Medium- Oh so pretty gold centers w/ blue margins & streaking; Excellent substance, truly outstanding! A Best! 18.00 JUNE FEVER - Medium - Heavily textured, shiny, bright gold centers w/ darkest olive green margins; Centers age to olive green. 18.00 JUNE SPIRIT - Medium - Heavy textured, shiny, bright gold leaves w/ wide dark green margins; Centers age to medium olive green. 18.00 JURASSIC PARK - Giant- Enormous, thick, broadly ovate, heavily puckered & corrugated green leaves; Vigorous. 8.00 KABITAN - Small/Medium - Fountain of narrow, lance shaped & rippled, bright gold leaves w/ dark green margins; Nice in a pot. 18.00 KANZI - Small- Semi upright mound of lance shaped, wavy, satin green leaves w/ wide yellow margins on top of red petioles. 14.00 KATHERINE LEWIS -Medium- Open mound of beautiful gold leaves aging to buttery yellow w/ narrow dark green margins. 12.00 KATIE Q -Medium- Dense mound of wavy blue-green leaves w/ bright gold edges; Vigorous grower. 15.00 KEY LIME PIE - Large-Broad, open mound of large bluish green leaves w/ wide yellow margins, prominent veins rippled edges. 12.00 KINAKUTU OTOME - Miniature - Dense mound of thumbnail sized, heart shaped yellow leaves w/green margins, Center darkens. 12.00 KIFUKURIN KO MANE - Miniature- Dense mound of wide-lancelot shaped dark green leaves w/ bright yellow wavy margins. 22.00 KING SIZE -Giant- Enormous hosta that makes a semi-upright mound of thick, dark green leaves w/ deeply impressed veins. 12.00 KIWI FULL MONTY - Medium - Frosty blue leaves w/blue-green centers surrounded by a white line; Centers age to bright gold. 14.00 KOMODO DRAGON - Giant- Open, semi-vase shaped mound of thick, blue tinted, dark green leaves w/ evenly rippled margins. 10.00 LADY GODIVA -Medium- Slightly arching, dark green leaves w/ nice white margins; Nice substance & vigorous grower. 14.00 LADY ISOBEL BARNETT - Giant- Huge & round, apple green leaves w/ bright yellow margins; Excellent substance. 15.00 LAKESIDE BABY FACE - Small- Dense mound of medium green leaves w/ wide, slightly wavy creamy white margins; Vigorous. 20.00 LAKESIDE BANANA BAY - Small/Medium- Thick, bright glossy yellow leaves surrounded by bright olive green margins. 14.00 **LAKESIDE BEACH BUM**-Medium-Stiff, open mound of thick, blue green, heavily corrugated, cupped & puckered leaves. 12.00 LAKESIDE CHA CHA - Medium - Upright mound of heavily substanced, lime green leaves w/ white margins & slighly rippled edges. 16.00 LAKESIDE CUPCAKE-Small/Medium-Upright mound of smooth & thick, heart shaped leaves w/yellow aging to white centers & wide intense blue-green edges; Pest resistant. White flowers in July. 12.00 LAKESIDE FRUIT LOOPS - Dwarf- Open mound of long, elliptic creamy yellow aging to white leaves w/wide, dark green margins. 10.00 LAKESIDE HOOLA HOOP - Small- Dense mound of lance shaped bright green leaves w/ wavy edges & creamy yellow margins. 15.00 LAKESIDE JAZZY JANE-Large-Thick, lightly corrugated, heart shaped dark green, glossy leaves w/creamy white edges 18.00 LAKESIDE METER MAID - Medium - Thick, white centered sating leaves surrounded by wide irregular streaked gold & chartreuse then surrounded by dark green margins that are lightly rippled; Beautiful! Pale lavender flowers in late summer. 12.00 LAKESIDE MIDNIGHT MISS - Medium - Glossy, dark green leaves w/ rippled edges. Dark purple flowers in mid summer. 15.00 LAKESIDE OLD SMOKEY - Medium- Broad mound of widely ovate, smokey, blue-green leaves w/ pie crust rippled margins. 19.00 LAKESIDE PROPHECY FULFILLED-Medium-Rich dark green leaves w/heavy pebbling w/fine serrated edges & yellow margins. 11.00 LAKESIDE RHAPSODY - Medium - Semi upright mound of thick, lightly cupped, blue-green leaves w/ wide creamy white edges. 16.00 LAKESIDE RIPPLES - Giant - Huge, upright mound of very ruffled, large rich dark green leaves. 16.00 LAKESIDE SCAMP - Dwarf- Dense mound of aqua blue-grey leaves w/ yellow aging to white margins; Good grower. 15.00 LAKESIDE SPELLBINDER - Medium - Striking, white leaves w/ dark green margins topped w/ white flowers; Vigorous grower. 12.00 LAKESIDE STORM WATCH-Small- Upright, very wavy, shiny very dark green elliptical leaves; Quite attractive. Purple flowers. 14.00 LAURA & DARRELL - Large - Heavily puckered & corrugated, round dark green leaves w/ wide bright yellow borders. 7.00 LEATHER SHEEN - Small- Nice mound of pointed, thick, dark green very glossy leaves. Bell shaped pale lavender flowers. 7.00 LEMON DELIGHT - Small- Limey green w/ yellow border; prominently veined lance shaped leaves; Sport of Lemon Lime. 7.00 LEMON FROST- Small- Wavy, chartreuse, prominently veined lance shaped leaves w/ pure white margins; Very vigorous! 18.00 LEMON ICE -Medium- Lemony yellow leaves on attractive red stems. Purple flowers in late summer. 7.00 LEMON LIME - Small- Wavy lance shaped, bright gold aging to chartreuse gold; Very vigorous & an exceptional edger. 11.00 DLEMONTINI - Dwarf- Compact mound of attractive, slightly shiny & smooth, chartreuse aging to lemon yellow leaves. 10.00 LEOLA FRAIM -Medium- Upright mound of heart shaped, seersuckered, dark green leaves w/ creamy white margins. 20.00 LET'S TWIST AGAIN - Small- Semi-upright mound of thick, twisted & curled, satiny dark green leaves w/ wide white margins. 19.00 LIBERTY - Very Large- Thick, deep green leaves w/ wide gold borders that age to white in summer; Pest resistant; Stunning!

LIGHT EVERLASTING - Small-Open mound of dimpled, medium green leaves w/wide, creamy yellow margins. Lavender flowers 15.00 12.00 LIME FIZZ -Dwarf- Dark green leaves w/ irregular white borders on lance shaped leaves of good substance. Vigorous grower. 16.00 LIME PIECRUST - Large- Heavily veined, thick, lime to light yellow leaves w/ piecrust ruffled edges; Pest resistant. 8.00 LIME SHAG - Dwarf-Small wavy, bright gold, aging to chartreuse gold, lance shaped leaves; Vigorous grower making a nice edger. 9.00 LIMEY LISA -Miniature-Thick, heart shaped, golden leaves that age to lime-green; Really cute! Has lavender flowers. 9.00 LITTLE AURORA -Small- Thick, slightly cupped & puckered, bright gold leaves w/ metallic sheen; A real eye catcher! 10.00 LITTLE DEVIL -Miniature- Dense mound of elongated green leaves w/ gold margins that age to white later in the season. 9.00 LITTLE RED ROOSTER - Small- Semi-upright mound of lance shaped, wavy, satin green leaves atop red stems; Vigorous. 10.00 LITTLE SUNSPOT - Small-Thick, cupped bright gold leaves w/ irregular dark green margins & transitional streaking; Exceptional! 10.00 LITTLE TREASURE -Dwarf- Thick, long, narrow white leaves that are lightly folded w/very white blue green borders. 10.00 LUCY VITOLS -Medium- Thick, round, very cupped & puckered yellow leaves w/ wide blue margins; Pest resistant. 12.00 LUNAR ORBIT - Medium - Thick, leathery & dimpled butterscotch yellow leaves w/irregular dark green margins; Good grower. 16.00 MAGIC ISLAND -Medium- Thick leaves have wide blue-green borders & yellow centers that age to creamy white. 14.00 MAJESTIC -Medium/Large-Nice fountain shape mound of glossy dark green long, ovate, lightly wavy leaves w/ yellow margins. 16.00 MARGIE'S ANGEL - Large- Attractive yellow, heart shaped, prominently veined leaves w/ wide, dark green margins. 17.00 MARIACHI-Large-Upright mound of frosted to glossy green leaves w/muted to bright yellow margins. Excellent grower. Fragrant. 10.00 MARILYN -Small/Medium- Robust mound of wavy golden heart shaped leaves turning bright gold in summer. 12.00 MARUBA IWA -Small- Thick, very smooth, satiny medium green, heart shaped leaves; Pest resistant. Pale purple flowers. 12.00 MARY MARIE ANN - Small-Twisted, wide, dark green rippled borders w/ creamy yellow centers aging to ivory then chartreuse. 15.00 MAY -Medium- Smooth, bright golden yellow, narrow heart shaped leaves w/ excellent substance. Pest resistant. 18.00 MEMORIES OF DOROTHY - Large- Heart-shaped leaves are blue green w/ nice feathered yellow margins. Pale lavender flowers. 10.00 MIDDLE RIDGE -Medium - Smooth wavy green w/ white in 1/3 center of each leaf. Pale lavender flowers 10.00 **MIDNIGHT RIDE** -Medium Large- Very thick & smooth, dark green leaves; Vigorous grower. Pale lavender flowers. 17.00 MIDNIGHT SUN - Very Large- Upright mound of bright golden yellow leaves w/ prominent veins & lightly rippled margins... 12.00 MIDWEST MAGIC - Medium-Large-Slightly corrugated, chartreuse gold leaves w/ wide, dark green margins; Nice substance. 18.00 **MIGHTY MOUSE** -Miniature-Very attractive, thick, rubbery like, nearly round, rich blue-green leaves w/attractive yellow margins. 18.00 **MIKI** -Medium/Large- An open mound of thick, rounded, yellow, lightly wavy leaves. Violet flowers in July. 24.00 **MILLENIUM** - Giant-A huge, semi-upright mound of thick & corrugated, intensely blue-green leaves w/slightly rippled margins. 19.00 MINI SKIRT - Dwarf- Very ruffled & thick, nearly round rich blue-green leaves w/ creamy yellow margins; Vigorous grower. 12.00 **MINUTEMAN** -Medium - Heavy substanced, sating dark green leaves w/wide white margins; Spring shoots emerge rich violet. 12.00 MISS LINDA SMITH -Medium- Widely ovate blue-grey to green leaves w/ lightly rippled edges atop dark purplish red stems. 11.00 MISS RUBY -Small- Smooth green, wedge shaped leaves w/ dark red stems w/ red extending into the leaves; Unique. 14.00 MISS SAIGON - Large- Satiny dark green leaves w/ creamy white margins; A vigorous grower. Fragrant white flowers 16.00 **MONSOON** - Large-Broad mound of large, thick, heart shaped, corrugated yellow-gold leaves w/wide dark green, rippled margins. 8.00 MOON RIVER -Medium-Thick, heart shaped blue-green leaves w/ wide white margins & streaking towards midrib. 10.00 MOONLIGHT -Medium Large-Olive green leaves aging to gold w/ white margins & ribbed veins; Gold Standard sport. 12.00 MOONLIGHT SONATA - Medium/Large-Wide, distinctive, powdery blue-green leaves aging to shiny green. Fragrant flowers. 12.00 MOONSTRUCK - Medium - Thick white leaves w/ blue-grey margins & lightly rippled edges; Vigorous grower for so much white. 17.00 **MOURNING DOVE** -Medium-Attractive, low, open mound of blue grey leaves w/silvery white backs & creamy yellow margins. 16.00 **MOUSE TRAP** -Miniature-Attractive, thick, nearly round, rich blue-green leaves w/attractive creamy white centers & blue flecks. 17.00 MY MARIA - Small- Dense mound of lance shaped ivory white leaves w/rippled, dark green margins. Centers darken in summer. 15.00 MYSTIC STAR - Medium- Dense, horizontal mound of thick, corrugated, heart shaped, pointed blue leaves; Pest resistant. 14.00 NESMITH'S GIANT - Giant- Heavily corrugated thick medium green, broadly oblong leaves. Near white flowers. 12.00 NIGHT BEFORE CHRISTMAS - Medium/large-Leaves w/ olive green margins surround broad white centers; Robust grower. 12.00 **NIGHTLIFE** -Medium-Thick, satiny bluish green to dark green leaves that are slightly cupped: Good grower. Fragrant flowers. 10.00 NIGRESCENS - Very Large- Thick, upright ash grey blue leaves very cupped & seer suckered; Shoots emerge almost black. 13.00 NORTHERN EXPOSURE - Giant- Very thick, round puckered blue green leaves w/ wide yellow margins aging to ivory white. 12.00 OLD GLORY -Large- Showy clump of heart shaped chartreuse aging to gold leaves w/ streaked dark green rippled margins. 14.00 OLIVE BAILEY LANGDON - Large- Very thick, round, heavily corrugated blue-green leaves w/ gold margins; Best of type. 12.00 OLYMPIC SUNRISE - Medium - Very thick leaves have wide blue-green borders & golden centers that age to parchment white. 20.00 OOH LA LA - Medium Large- Creamy white leaves w/ irregular dark green margins making a striking contrast. Pale purple flowers. 12.00 OPHIR -Small/Medium- Elongated bright lemon-yellow, satiny leaves darkening in summer, w/ widely rippled edges above cherry-red to mahogany dotted petioles. 12.00 **OPS** -Small-Thick, light green leaves w/ wide creamy-white borders; Vigorous grower for a mini! Pale lavender flowers. 24.00 **ORANGE MARMALADE** - Medium Large- Very attractive bright orange-gold thick leaves w/a quilted pattern & blue green margins. 19.00 **ORANGE STAR** -Medium- Dense mound of heavy textured, shiny, bright orange-yellow leaves w/ darkest olive green margins. 12.00 **OSPREY** -Medium- Semi upright mound of very thick, cupped, heart shaped deep grey-blue leaves. White flowers. 14.00 PANDORA'S BOX - Miniature- Fabulous satiny, dark grey-green leaves w/ streaky, cream white centers. Dark lavender flowers. 15.00 PARADIGM -Large- Nice puckered & intensely seer suckered, thick gold leaves w/ blue-green margins; Sun tolerant. 18.00 PARADISE GLORY -Medium Large-Thick & dimpled, chartreuse to orange colored leaves w/ wide blue margins; vigorous growth. 10.00 PARADISE SUNSET - Dwarf-Medium green, lance shaped leaves w/bright yellow borders; Very vigorous. Dark purple flowers.

15.00 PARADISE TRITONE - Small/Medium-Pointed leaves are chartreause aging to bright yellow w/dark green, lightly rippled margins 10.00 PARKY'S PRIZE - Medium - Dark green leaves w/ creamy gold borders; Increases rapidly into a stunning clump. Lavender flowers. 19.00 PARTY STREAMERS - Small/Medium- Dense mound that lives up to it's name w/long, narrow, wiggly yellow leaves; Vigorous. 15.00 PATHFINDER - Medium- Thick, wide white leaves w/ many green speckles & wide irregular, rich dark green borders. 12.00 PATRIOT -Medium- Semi-upright mound of heavily substanced, satiny dark green leaves w/ wide white margins. 18.00 PEACOCK FEATHERS-Large-Upright, arching mound of thick, pointed, deep blue-green lightly cupped leaves w/purple petioles. 14.00 PEANUT - Small- Heavily corrugated, creamy yellow centers that age to white w/ streaks from the dark green margins. 8.00 **PEARL LAKE** - Small-Very vigorous, dense clump of pretty blue green foliage w/a grey cast. Funnel shaped purple striped flowers. 15.00 PEPPERMINT CREAM - Small- Round, prominently veined, puckered, soft buttery gold leaves w/ shadowy, mid-green margins. 10.00 PIEDMONT GOLD - Large- Thick, glowing chartreuse leaves quickly aging to golden yellow, broad & flat yet dimpled. 8.00 PILGRIM -Small- A dense mound of grey-green to dark green leaves w/ wide golden yellow aging to creamy white margins. 15.00 PINEAPPLE UPSIDEDOWN CAKE - Medium- Lance shaped bright yellow leaves w/ green rims; A real eye catcher! 22.00 PIN-UP -Medium-Slightly arching mound of dark green leaves w stunning white in the center 1/3 of each leaf; Nice substance. 9.00 PIZZAZZ - Medium Large-Thick, puckered, crinkled, glaucous blue leaves w/ creamy yellow wide irregular margins aging to white. 10.00 PRAIRIE MAGIC - Large- Very dark green leaves w/ sharply contrasting gold margins; Pale lavender flowers in mid summer. 16.00 PRAIRIE MOON - Medium - Thick, bright yellow, wedge shaped leaves w/ silver reverses. Large, bell shaped violet flowers. 18.00 PRAIRIE SUNSET - Large-Attractive mound of striking bright gold, lightly corrugated leaves contrast nicely w/ dark green margins 14.00 PRAIRIE'S EDGE -Medium/Large-Attractive mound of striking bright gold, lightly corrugated leaves w/ dark green margins. 16.00 **PRAYING HANDS** -Medium-Very upright, smooth, olive green lancelot leaves w/very narrow yellowish-gold rippled margins. 21.00 PRINCE OF DARKNESS - Medium - Thick, wide & twisted, white leaves w/ rich dark green borders; Very showy. 18.00 PRINCE OF WALES - Giant- Tiered mound of thick, elegant, enormous blue grey leaves that are dimpled w/ lightly rippled edges. 17.00 **PROM QUEEN** -Medium- Three distinct colors w/ yellow centers, wide blue green margins & bright green in between. PUNKY -Small- Heavily substanced, golden yellow, wedge shaped leaves w/ deep powdery blue margins; Pest resistant. 16.00 18.00 PURPLE BOOTS - Medium - Smokey grey green leaves w/ wavy edges on top of reddish purple stems; Good grower. 18.00 PURPLE HAZE -Medium- Open mound of bluish green aging to shiny dark green, very thick, heart shaped leaves w/ purple extending into the leaves from purple stems; Vigorous grower. Floriferous Lavender flowers in mid summer. 12.00 QUEEN JOSEPHINE - Medium - Glossy dark green leaves w/ yellow margins aging to white in summer; Has nice lacquered finish. 14.00 QUEEN OF THE SEAS - Large-Fountained mound of stunning, blue pointed heart shaped, very thick leaves w/ piecrust margins. 16.00 RAINFOREST SUNRISE - Small- Open facing mound of heavy textured & intensely dimpled, bright gold leaves w/ green margins. 14.00 RASPBERRY SORBET - Medium- Glossy, bright dark green leaves w/ distinctive rippled edges on top of deep red & speckled petioles. Purple striped Mauve flowers in late summer. 16.00 RED CADET-Small-Neat mound of heart shaped, undulating, grey green leaves on top of purplish red petioles; Vigorous grower. 14.00 RED DOG -Medium-Vase shaped mound of thick, long, quite ruffled, wavy, shiny green leaves atop cherry red petioles. Vigorous. 14.00 RED DRAGON -Medium-Nicely rippled shiny bright green leaves reminiscent of dragon wings held upright on red stems. 9.00 **RED HOT FLASH** -Small- Upright, spreading mound of thick, rich yellow leaves w/ wide green margins atop red stems. 16.00 **REGAL SUPREME** -Giant- Vase shaped mound of powdery blue grey leaves w/ wide, white borders on top of tall stems. 16.00 RESTLESS SEA-Medium-Upright clump of thick, wedge shaped, grey-green leaves w/ serrated edges & undulating margins. 10.00 **REPTILLIAN** -Medium- Very thick, leathery, seer suckered & puckered, blue-grey leaves w/ pie crust edges; Quite unique. 10.00 **RHAPSODY** -Medium- A dense, tiered mound of long & oblong, deeply veined, arching dark sage green leaves w/ white margins. 17.00 RIPPLE EFFECT - Small- Horizontal mound of long yet narrow, very rippled gold leaves w/ narrow blue green margins. 13.00 **RISING SUN** -Large- Wonderful, upright & thick, bright shiny lemon yellow leaves. Lavender flowers. 18.00 RISKY BUSINESS -Medium- Slightly arching mound of dark green leaves w/ stunning white centers 1/3 of each leaf. 10.00 ROBERT FROST -Large- Thick, frosted grey green leaves w/ white cream to white feathered margins. White flowers. 12.00 ROCK ISLAND LINE - Small- Medium green leaves w/ wide creamy white margins; Excellent for a rock garden or front border. 16.00 **ROSEDALE GENEVIEVE** - Very Large- Upright mound of moderately corrugated, bright gold leaves w/ excellent substance. 20.00 ROSEDALE GOLDEN GOOSE - Large- Open clump of bright gold corrugated & puckered, thick elongated heart shaped leaves. ROSEDALE SPOONS - Medium - Upright mound of deeply cupped & dark blue-green, puckered, spoon like leaves. White flowers 12.00 15.00 ROSEDALE TRACTOR SEAT - Large- Big, round (shaped like the name), cupped & corrugated green leaves. 14.00 ROYAL TAPESTRY -Medium/Large-Thick, dark green leaves w/ wide golden butterscotch yellow borders. 17.00 **RUFFLED MOUSE EARS** - Dwarf- Showy clump of thick, rich blue-green leaves w/ rippled & frilled edges; Vigorous. 16.00 SAGAE - Giant- Upright mound of thick, broad, heart shaped leaves are frosted blue-green w/ irregular creamy yellow margins aging to white in summer; Edges are broadly waved; Very elegant! Lavender flowers in high summer. 10.00 SAINT ELMOS FIRE -Medium- Bright yellow leaves w/ white margins, emerges in spring acid yellow from bright red shoots. 16.00 SATISFACTION - Very large- Arching mound of dark blue-green leaves w/ wide bright gold wavy edges; Piedmont Gold sport. 10.00 SAVANNAH - Large-Olive green leaves w/rippled, creamy yellow borders aging to white in summer. Fragrant lavender flowers. SEA BEACON - Medium- Bright yellow-green rippled leaves w/ white margins; Colors enhance with age. Very attractive. 12.00 12.00 SEA DREAM -Medium- Bright gold, heart shaped, lightly puckered leaves w/ creamy white margins. 10.00 SEA FIRE -Medium-Leaves emerge fiery golden yellow in spring from red shoots then age to chartreuse in summer; Good grower. 14.00 SEA LOTUS LEAF - Large- Vase shaped mound of very thick, round blue-green leaves; Vigorous grower & pest resistant. 12.00 SECOND WIND - Medium/Large-Heavily textured, dark glistening green leaves w/ widely spaced veins. Pinkish lavender flowers.

## VISIT:WWW.SEBRIGHTGARDENS.COM

SERENDIPIDY SINGER -Small-Dense mound of heart shaped chartreuse aging to gold leaves w/ dark green, wavy margins.

14.00

9.00 SHADE FANFARE -Medium-Light green leaves with broad creamy margins that change colors w/ the seasons; Excellent growth! 15.00 **SHIMMY SHAKE** -Medium- Upright, flat mound of rippled apple green leaves that twist atop purple-red stems. Lavender flowers. 10.00 SHIRLEY VAUGHN - Large- Dense mound of smooth shiny green leaves w/ wavy, wide yellow margins aging to ivory white. 9.00 SIEBOLDII F SPATHULATA - Small- Shiny green, lance shaped leaves forming a nice clump making an excellent edger. 10.00 SILK KIMONO - Large- Broad, heart shaped dark green undulating leaves w/ elegantly rippled creamy white edges; Wow! 15.00 SILVER BAY -Medium- Dense mound of, thick, wide, intense silver-blue leaves w/ showy corrugated pattern; Pest resistant. 12.00 SILVER LODE -Medium- Thick, dark green leaves w/ wide white centers aging to light green, leaves twist at the tip. 15.00 SILVER THREADS & GOLDEN NEEDLES - Small- Oval, bright gold leaves splotched w/ green flecks & streaks w/ rippled edges. 20.00 OISISTER ACT - Medium Large- Open mound of thick, heart shaped, golden yellow leaves w/ wide, dark green margins. 17.00 SIZZLE -Miniature-Narrow, long, lance shaped, tightly rippled yellow leaves w/ striking green margins; Vigorous. 10.00 SKY DANCER - Medium-Thick, grey-green, almost blue leaves w/attractive wavy margins. Excellent grower. Lavender flowers. 10.00 SLIM & TRIM - Dwarf- Attractive, dense mound of thick, wavy blue-green leaves. Attractive purple flowers in July. 19.00 SMASH HIT -Medium- Stunning, bright orange-gold, smooth, very thick leaves w/ wide blue-green margins. 18.00 SMOKE SIGNALS - Medium Large- Semi upright mound of thick, lightly folded, elongated heart shaped blue green leaves. 18.00 SNOW BUNTING - Large- Upright, arching mound of large, ovate, blue green leaves w/yellow margins & are held on long petioles. 16.00 **SNOWY LAKE** -Small- Dense mound of thick, blue green foliage w/ grey casting & creamy white margins; Vigorous grower. 12.00 **SO SWEET** -Medium-Large-Lightly wavy, glossy green leaves w/ wide yellow margins aging to white; Very fragrant flowers. 15.00 SOLAR FLARE-Giant- Arching mound of thick chartreuse leaves that age to a bright gold w/ slightly rippled margins. 10.00 **SOMETHING BLUE** -Medium-Thick, round & puckered, frosted grey-blue leaves; Good grower. Rich lavender flowers. 12.00 SPINACH PATCH - Large- Thick, heavily corrugated, round, dark spinach green leaves w/ ribbed veins. White flowers. 14.00 SPRING FLING -Medium/Large-Broad, heart shaped dark green leaves w/ creamy white, piecrust ruffled edges. 11.00 SPRING LACE - Small- Very ruffled, lance shaped bright yellow aging to chartreuse leaves w/ green margins; Lavender flowers. 15.00 SPRING MORNING -Medium-Upright clump of lime-green leaves aging to chartreuse w/ yellow margins aging to white. 15.00 SPRITZER - Medium Large- Cascading mound of smooth, long, wavy yellow leaves w/olive green edges & streaks jetting inwards. 12.00 SQUASH CASSEROLE - Large- Broad mound of large, wavy chartreuse gold leaves w/ prominent veins & rippled edges. 18.00 ST. PAUL -Medium Large- Very thick & smooth, chartreuse to orange leaves w/ wide blue margins; Pest resistant. 14.00 STAINED GLASS - Medium Large- Glowing yellow leaves w/ dark green margins, dimpled & veined; Fragrant flowers. Stunning! 20.00 STAND BY ME - Small- Beautiful gold centers w/ wide irregular blue margins & streaking towards the centers on thick, narrow, heart shaped leaves: Excellent substance & Pest resistant. Beautiful rosettes of lavender flowers in late summer. 24.00 **STEPHEN KING** -Medium- Small, curved sating green leaves w/ a twist on top of darkest red petioles. Purple flowers. 9.00 STILETTO -Small- Very rippled, lance shaped satiny green leaves w/ creamy gold margins. Makes an excellent edger. 17.00 STIR IT UP -Medium- Upright mound of glossy green leaves w/nicely rippled margins. The leaf tips are slightly twisted. Showy white undersides & deep purple-red petioles. Lavender flowers in summer. 12.00 STONEWALL-Giant-Huge mound of bluish-green leaves w/heavy veining topped w/lavender flowers. 16.00 STORMY SEAS - Very Large- Large mound of unruly, thick, moderately corrugated, wavy & puckered, blue-green leaves. 13.00 STRAWBERRY YOGURT - Dwarf- Shiny & wavy, medium green leaves on top of red speckled petioles; Good grower. 10.00 STRIPTEASE -Medium-Slightly arching, dark green leaves w/ unique ellipse of white in center of each leaf w/lighter green in between which ages to white in summer. Pinkish lavender flowers from purple buds in summer; An excellent grower. 9.00 SUBCROCEA - Small-Slightly wavy, upright mound of glowing yellow to chartreuse, lance shaped leaves w/nicely rippled edges. 10.00 SUGAR AND CREAM - Large- Bright green leaves w/ silvery white margins. Fragrant, palest lavender flowers. 8.00 SULTANA - Small-Thick, slightly cupped & puckered, heart shaped dark green leaves w/ bright gold to creamy yellow borders. 12.00 SUM AND SUBSTANCE - Giant- One of the largest! HUGE, round, glowing chartreuse yellow leaves w/ excellent substance that is pest resistant, topped w/ pale lavender flowers; Makes a spectacular specimen, give it plenty of room - say about 5 feet. 15.00 SUMMER BREEZE-Medium Large-Very thick, dark green patterned leaves w/irregular wide gold, lightly rippled margins; Classy. 12.00 SUMMER MUSIC-Medium- White leaves surrounded by irregular streaked gold & chartreuse then by olive green margins. 11.00 SUN GLOW -Medium-Large- Dense mound of stunning, very thick, heavily quilted, bright gold leaves; Pest resistant. 13.00 SUN WORSHIPPER - Small- Bright, yellow leaves w/ shiny undersides on top of red petioles. Lavender flowers in late summer. 12.00 SUN'S GLORY - Giant- Upright mound of heavily corrugated chartreuse yellow leaves w/nice ruffled margins. Lavender flowers. 8.00 SUNLIGHT CHILD - Miniature- Showy clump of narrow little shiny yellow leaves w/ lightly wavy edges & twisted tips on top of attractive red speckled stems; Great for borders or rock gardens. Lavender flowers in early summer accent nicely. 12.00 SUNNY DELIGHT -Large- Upright mound of luminescent bright gold, lightly wavy, oval leaves w/ rippled margins. 14.00 SURPRISED BY JOY - Miniature- Mound of white, narrow heart shaped leaves edged w/ dark green margins; Excellent grower. 11.00 SWEET BO PEEP -Medium Large- Glossy, leathery bright dark green leaves w/ distinctive rippled edges. Fragrant flowers. 19.00 SWEET INNOCENCE - Large- Upright mound of dome shaped, apple green leaves w/ wide light yellow margins that age to white. 14.00 SWEET THING -Medium/Large-Open mound of lightly wavy, glossy green leaves w/penciled creamy yellow margins aging to white in later season. fragrant palest lavender flowers in late summer. 18.00 T REX -Giant- Enormous, lightly wavy green leaves; Pest resistant. Near white flowers in early summer. 10.00 TAMBOURINE -Medium- Dense mound of dark bluish-green leaves w/ streaks of chartreuse white jetting towards midrib plus grey-green inner margins & wide, white outer edges topped w/ attractive lavender flowers; Very showy & eye catching! 19.00 TANGERINE TANGO - Medium - Open mound of bright tangerine-yellow leaves w/wide, thick & very ruffled, blue-green margins.

**10.00 TATTLE TAILS** -Miniature- Fast growing clump of long, arching green leaves w/very ruffled bright yellow edges.

9.00 **TEA AND CRUMPETS** - Small-Semi upright mound of spoon shaped, puckered dark sage green leaves w/ creamy white edges. 20.00 TEARS OF HEAVEN - Medium - Upright mound of thick, wedged shaped intense blue leaves. Two toned lavender flowers. 9.00 TEARS OF JOY- Miniature- Medium green leaves w/ curls galore making this a lovely rock garden inhabitant. Excellent grower! 12.00 TEASPOON - Dwarf/Small- Upward facing mound of cupped, bright mid-green leaves w/nice dimpled pattern. Pink flowers. 12.00 TENRYU - Giant- Vase shaped mound of thick, powdery blue green leaves on top & satiny blue underneath on tall stems. 20.00 **TERMS OF ENDEARMENT** -Giant- Dense mound of thick, cupped & round glaucous blue leaves w/ stiking vellow edges. 19.00 THE KING - Large - Large, thick, intense blue-green leaves w/ wide gold margins & rippled edges; Good grower. Lavender flowers. 25.00 THE RIGHT ONE - Large-Large, thick, cupped yellow aging to creamy white, puckered leaves w/wide intense blue-green margins. 13.00 THEO'S BLUE -Medium- Dimpled powdery blue leaves w/ white backs, on top of purple-red petioles; Makes quite a show. 10.00 TICK TOCK- Small- Compact mound of thick, round, chartreuse gold leaves surrounded by blue-green borders; Vigorous! 14.00 TIJUANA BRASS - Medium Large-Thick, heavily corrugated, bright, brassy golden yellow, cupped & twisted leaves. 15.00 TINY BUBBLES - Small- Thick fountain of lance shaped, wavy, satiny smooth, bright gold leaves. Good grower. Purple flowers. 14.00 TITANIUM -Medium-Thick, leathery, waxy yet smooth, silver-blue leaves w/ wavy edges; Vigorous grower. 13.00 TOKUDAMA FLAVOCIRCINALIS - Medium Large- Thick, cupped, heavily puckered & round glaucous blue leaves w/ striking yellow edges; Beautiful & vigorous; Still one of the best of type. White flowers w/ lavender streaks; One of our favorites! 14.00 **TONGUE TWISTER** -Small- Dense mound of narrow & thick, glossy dark green leaves that aretwisted upwards & outwards. 12.00 **TORCHLIGHT** -Medium-Semi upright mound of satiny dark green leaves w/wavy white margins w/ streaking on some leaves. 16.00 TOUCH OF CLASS - Medium - Stunning, intense blue w/a gold flame in leaf center plus blue-green streaking; Tetraploid of June. 17.00 **TRAIL'S END** - Large-Billowing mound of thick, seersuckered, puckered & heavily rugose, blue leaves. Nearly white flowers. TRANQUILITY - Medium - Thick, round, cupped & heavily puckered, bright gold borders on blue green-leaves; Very fine hosta. 9.00 15.00 24 CARAT GOLD - Medium Large- Glowing golden yellow leaves that are dimpled & strongly veined; vigorous grower. Fragrant. 12.00 TWILIGHT -Medium Large-Very thick, smooth, very dark green leaves w/wide creamy yellow margins & light olive green streaks. 20.00 TWIN CITIES -Giant- Upright mound of very thick, blue-green leaves on w/ wide 2", chartreuse margins aging to gold. 20.00 TWINKLE LITTLE STAR - Small- Tight, broad mound of thick, narrow heart shaped, cupped & ruffled blue leaves. 10.00 TWIST OF LIME - Small- Wavy, lemon yellow that is margined dark green, prominently veined, lance shaped leaves. 20.00 UPRISING -Large- Wonderful, upright & thick shiny dark green leaves w/ bright lemon yellow margins. 8.00 VALENTINE LACE - Medium Large-Heart shaped dark blue-green leaves; Vigorous grower. Pale lavender flowers. 12.00 VALERIE'S VANITY - Medium - Dense mound of thick, heavily textured, shiny, dark olive green leaves. Super performer! 16.00 VENETIAN STAR -Medium Large- Upright, arching mound of thick, pointed, deep blue-green leaves w/rippled margins. 24.00 **VENUS** - Large- Lush, shiny medium green foliage; w/ spectacular, very fragrant, triple layered white flowers in late summer. 10.00 VERONICA LAKE -Medium - Dense mound of pretty blue green foliage w/ grey cast & creamy white margins; Vigorous grower. 19.00 VICTORY - Giant-Thick, broad, light to mid green leaves w/irregular creamy yellow margins; Edges broadly waved; Very elegant. 14.00 VIRGINIA REEL-Small-Showy, open, pinwheel like mound of pointed, lance shaped blue-green leaves w/ yellow margins. 24.00 VOLCANO ISLAND - Medium - Thick, bright acid yellow leaves w/ attractive wide, dark green margins on top of bright red petioles. 17.00 VULCAN - Medium-Large- Creamy white leaves w/h dark green margins & golden yellow streaks along the interior margins. 12.00 WARWICK CURTSEY -Medium- Neat mound of pretty dark blue-green foliage w/ gold margins that age to creamy yellow. 13.00 WAUKON THIN ICE -Medium- Upright mound of thick, blue leaves w/ chartreuse margins aging to bright yellow. 15.00 WAVE RUNNER - Large- Broad mound of large, wavy chartreuse gold leaves w/ prominent veins & very rippled yellow margins. 10.00 WHEATON BLUE - Large- Dense mound of thick blue-green leaves seersuckered & puckered w/ age, edges slightly undulate. 20.00 WHEEE! -Medium- Very thick, long, medium green leaves w/ extremely ruffled, creamy white margins; Pest resistant. 12.00 WHIRLING DERVISH -Medium- Heavily textured, dark green leaves w/very wide, yellow margins. Pinkish lavender flowers. 12.00 WHIRLWIND -Medium- Heavily textured, slightly twisted, very dark olive green leaves w/ white aging to lime green centers. 10.00 WHITE RAY -Medium- Glossy green leaves w/ narrow white centers; Leaves twist & undulate making an elegant scape. 16.00 WHITE VISION -Large- A billowing mound of thick, cupped, intensely seersuckered, bright golden to buttery yellow leaves. 17.00 WIGGLES & SQUIGGLES - Small-Open mound of long, tapered bright yellow leaves with intensely wavy margins; Good grower. WIND BENEATH MY WINGS - Giant- Impressive, open mound of thick, heart-shaped incredibly large, ruffled blue leaves. 20.00 16.00 WINTER SNOW - Giant- An open mound of huge, round glowing chartreuse yellow leaves w/ pure white margins; Beautiful. 14.00 WINTERGREEN - Medium- Medium green leaves w/ creamy white margins & good growth rate; Lavender flowers in summer. 10.00 WOLVERINE - Medium-Dense, cascading mound of long tapered satiny, blue green leaves w/rippled creamy yellow/white edges. 14.00 WOOLLY MAMMOTH - Very Large- Powder blue, thick, seersuckered & heavily puckered leaves leaves w/ wide, gold margins. 24.00 WULALA - Giant-Impressive semi upright mound of thick, dark green leaves w/ deeply impressed veins & apple green margins. 10.00 WYLDE GREEN CREAM - Small- Compact mound of thick, round gold leaves w/ dark green borders & streaks jetting to centers. 13.00 X-RATED - Dwarf- Dense mound of long, smooth, wide white leaves w/1/8" heavily rippled green margins. Bright purple flowers. 11.00 XANADU - Small- Wide, creamy yellow leaves w/ wide, medium green margins; Great in both garden & container plantings. 7.00 YAKUSHIMA MIZU - Miniature - Shiny medium green lance shaped leaves w/rippled edges; Vigorous; Sweet rock garden plant! 18.00 YELLOW POLKA DOT BIKINI - Small- Emerges in spring w/ dark green leaves edged w/ bright yellow margins & ivory halos in between then ages in summer to creamy yellow w/ white margins; Nice substance. Pinkish lavender flowers in high summer. 16.00 YESTERDAY'S MEMORIES - Large- Broad, open mound of wavy chartreuse-gold leaves w/very rippled green edges. 11.00 YIN -Small- Perfect heart shaped, dark blue leaves framed w/ creamy white margins; Excellent substance & great performer! 12.00 ZAGER'S WHITE EDGE - Medium- Thick, lightly cupped, rich dark forest green leaves w/ irregular, zig zagging white borders. 18.00 ZITRONENFALTER -Medium-Bright vellow heart shaped, dippled leaves that age to chartreuse green in summer.

## **SUN TOLERANT HOSTAS**

Most sun damage to hostas happens when temperatures are hot in the afternoon. Hostas lose a lot of their moisture content from the sun & strong winds. If you plan to grow hostas in the sun, water profusely when hot & keep them heavily mulched. Thick leaved hostas & hostas with fragrant blooms given plenty of water will also tolerate sun conditions better than other hostas. Hostas are not sun loving. In areas where the summers are hot & dry, hostas should remain in some shade, as the sun is much too intense. In northern gardens, you must give hostas a lot of water in order to keep that good look in the sun. The list below is a suggestion of sun tolerant hostas which are known to hold up well in 4 or more hours of direct sun without excessive care in areas with normal summer conditions. Consider this list as helpful, but not factual. Keep in mind that ideal light conditions for hostas is in morning or latest afternoon into evening sun & high filtered afternoon shade.

#### Hostas with Full Sun Tolerance Potential

\* Hostas listed below with an asterisk have fragrant blooms. All fragrant blooming hostas have some degree of sun tolerance.

Alice in Wonderland Allegan Fog Alligator Alley American Hero Apple Candy Appletini Atlantis Autumn Frost Bedford Rise & Shine Ben Vernooj Blackfoot Bright Lights Brother Stefan Bulletproof California Gold Rush Captain Kirk Cathedral Windows\* Chain Lightning Citation City Lights Climax Coast to Coast Coconut Custard Color Festival Cool as a Cucumber Cream Topping Crown Prince **Curly Fries** Dandy Lion Dancing Queen Dee's Golden Jewel Deep Pockets Deep Space 9 Delta Dawn Devon Green **Dinner Mint** Dust Devil Earth Angel **Emerald Charger\*** Emerald City Chick Emerald Ruff Cut Enterprise Etched Glass\* **Eternal Flame** Extasy Faith Faithful Heart Fantasy Island Fat Cat Fire and Ice First Dance First Frost Flash of Light Flemish Gold

Forbidden Fruit Fragrant Dream\* Fragrant Fire\* Fragrant Gold\* Francee Fried Bananas\* Fried Green Tomatoes\* Frisian Pride\* Frozen Margarita\* Fruit Punch Fujibotan Garden Party George Smith Georgia Sweetheart **Giantland Sunny Mouse Ears** Ginsu Knife\* Glory Gold Regal Gold Standard Golden Fascination Golden Sculpture Golden Spider Gooseberry Sundae Grand Canyon Halcvon Half and Half Hands Up Harriet Ward Heatwave Heart & Soul Holv Mole\* Hydon Sunset Ice Cream Imperial Palace Independence Inniswood invicible Spirit\* Irish Luck\* Jabulani Journey's End June June Fever June Spirit Justine Kabitan Katherine Lewis Lakeside Banana Bay Lakeside Cha Cha Lakeside Spellbinder Last Dance Leather Sheen Lemon Frost Lemontini

Lime Piecrust

Little Aurora Little Red Rooster Little Sunspot Lucv Vitols Lunar Orbit Magic Island Margie's Angel May Midnight Sun Midwest Magic Miss Ruby Miss Saigon\* Mister Watson Monsoon Morning Light Nightlife\* Nigrescens Old Glory Olympic Sunrise Orange Marmalade Paradigm Paradise Glory Paradise Joyce Pathfinder Patriot Peppermint Cream Piedmont Gold Prairie Moon Prairie Sunset Prairie's Edge **Praying Hands** Prince of Darkness Punky Pure Heart Queen Josephine Rainforest Sunrise Rascal Raspberry Sundae Reptillian **Risky Business Ripple Effect** Rosedale Genevieve Rosedale Golden Goose Savannah\* Sea Beacon Second Wind Shade Fanfare Shimmy Shake Silver Threads & Golden Needles Sizzle Smash Hit Snow Mouse So Sweet\* Solar Flare

Spring Morning Spritzer Squash Casserole Stained Glass\* Stand By Me Sugar and Cream\* Sugar and Spice\* Sultana Sum and Substance Summer Breeze Summer Music Sun Glow Sun's Glory Sunlight Child Sunny Delight Sunset Grooves Surprised By Joy Sweet Bo Peep\* Sweet Innocence\* Sweet Thing\* Tattle Tails Tears Of Joy The King Tick Tock Tijuana Brass Touch of Class 24 Carat Gold\* Twiliaht Uprising Valerie's Vanity Venus\* Vulcan Wave Runner Wheee! Whirling Dervish Whirlwind White Vision Winter Snow Wylde Green Cream Zounds **Other Fragrant Hostas** Blue Flame\* Blue Perfection\* Fragrant Blue\* Fragrant King\* Fragrant Star\*

Fragrant Blue\*

Fragrant Star\*

Moonlight Sonata\*

Lederhosen\*

Mariachi\*



WAVE RUNNER



**CREAM TOPPING** 



LEMONTINI



HUDSON BAY



HERRENHAUSEN FERN




**MAIDENHAIR SPLEENWORT** 



**Ep. YELLOW EMPEROR** 



DIAMOND LAKE



THE KING



**SMASH HIT** 



STAINED GLASS



**EP. WHITE CLOUD** 





**OLIVE BAILEY LANGDON** 



**TICK TOCK** 



**KIWI FULL MONTY** 



**TOUCH OF CLASS** 





**COAST TO COAST** 



**FORBIDDEN FRUIT** 





**MY MARIA** 



**TEARS OF JOY** 



**CHINA GIRL** 



**Ep. AKEBONO** 



SISTER ACT



**CAPTAIN KIRK** 



**FLEMISH GOLD**